

www.dergipark.gov.tr ISSN:2148-3736 El-Cezerî Fen ve Mühendislik Dergisi Cilt: 8, No: 1, 2021 (164-181)

El-Cezerî Journal of Science and Engineering Vol: 8, No: 1, 2021 (164-181) DOI :10.31202/ecjse.800968



#### **Review Paper / Derleme**

# **High Entropy Alloys: Production, Properties and Utilization Areas**

Dervis OZKAN<sup>1a\*</sup>, Abdullah Cahit KARAOGLANLI<sup>2b</sup>

<sup>1</sup>Bartin University, Faculty of Engineering, Architecture and Design, Mechanical Engineering Department, 74110, Bartin, Turkey

<sup>2</sup>Bartin University, Faculty of Engineering, Architecture and Design, Metallurgical and Materials Engineering Department, 74110, Bartin, Turkey

dervisozkan@bartin.edu.tr

Received/Gelis: 28.09.2020

Accepted/Kabul: 24.11.2020

**Abstract:** High entropy alloys (HEA) are composed of elements with atomic concentrations between 5% and 35%, unlike conventional alloys. This new generation of metallic materials has found utilization areas in many engineering applications due to their remarkable properties. High entropy effect, lattice distortion effect, sluggish diffusion effect, and cocktail effect are what give HEAs their properties. In addition to the mentioned effects, basic information regarding the definition, properties, production methods, utilization areas and recent studies of HEAs are given in this study. Furthermore, the recent developments in related areas such as the production of HEAs designed according to the targeted superior characteristics, transfer of outputs to applicable technologic fields, making the advantages of their superior features available in specific application areas such as military, defense and aerospace systems, were presented.

Keywords: alloy design, high-entropy alloys, production methods, solid solution, structural metals, superior properties

# Yüksek Entropili Alaşımlar: Üretimi, Özellikleri ve Kullanım Alanları

Öz: Yüksek Entropili Alaşımlar (YEA), %5'den %35'e kadar atomik konsantrasyonlara sahip elementlerden meydana gelmektedir. Yeni nesil bu metalik malzemeler sahip oldukları özellikleri nedeniyle pek çok mühendislik uygulamasında kendilerine kullanım alanı bulmuşlardır. Bu malzemelere sahip oldukları özellikleri, yüksek entropi etkisi, latis bozulma etkisi, yavaş difüzyon etkisi ve karışım etkisi kazandırmaktadır. Bu çalışmada, belirtilen etkilerin yanı sıra yüksek entropili alaşımların tanımı, özellikleri, üretim yöntemleri, kullanım alanları ve konu ile ilgili yapılan son dönem çalışmaları hakkında temel bilgiler verilmektedir. Sonuç olarak, ulaşılması hedeflenen üstün özelliklere göre dizayn edilen YEA'ların üretilmesi, çıktıların uygulanabilir somut teknolojik alanlara transferi, üstün özelliklerin getirdiği avantajların askeri, savunma, havacılık ve uzay gibi spesifik uygulama alanlarında kullanılabilir hale getirilmesi gibi ilgili alandaki son gelişmeler derlenerek sunulmuştur.

Anahtar Kelimeler: alaşım tasarımı, yüksek entropili alaşımlar, üretim yöntemleri, katı çözelti, yapısal metaller, üstün özellikler

#### 1. Introduction

In order to meet the increasing needs, new generation materials are being developed to realize the new generation products which became possible with the developing technology. Among these new generation materials, are high entropy alloys (HEA), which have become one of the most significant research areas of materials science in recent years. In contrast to conventional alloys, which consist

How to cite this article Ozkan, D., Karaoglanli, A.C., "High Entropy Alloys: Production, Properties and Utilization Areas", El-Cezerî Journal of Science and Engineering, 2021, 8(1); 164-181.

<u>Bu makaleye atıf yapmak için</u> Ozkan, D., Karaoglanli, A.C., *"Yüksek Entropili Alaşımlar: Üretimi, Özellikleri ve Kullanım Alanları"*, El-Cezerî Fen ve Mühendislik Dergisi 2021, 8(1); 164-181. ORCID ID: <sup>a</sup>0000-0002-4978-290X; <sup>b</sup> 0000-0002-1750-7989 of one or two basic elements, HEAs are alloy systems that consist of five or more basic elements, each with an atomic concentration between 5% and 35% [1-9]. The basis of HEAs, which are multicomponent materials that emerged as a result of the search for materials with better properties, was laid by Franz Karl Achard in the 18<sup>th</sup> century. Achard produced different alloys with 11 elements, namely iron (Fe), copper (Cu), tin (Sn), lead (Pb), zinc (Zn), bismuth (Bi), antimony (Sb), arsenic (As), silver (Ag), cobalt (Co) and platinum (Pt), in different compositions [10]. However, in the most general sense, the invention of HEAs can be attributed to Ranganathan, Cantor et al. and Yeh et al. [1, 2, 5, 6, 11-17]. The historical development diagram of engineering materials, including the invention of HEAs, is given in Figure 1.

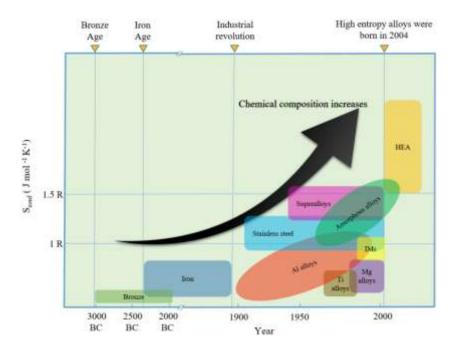
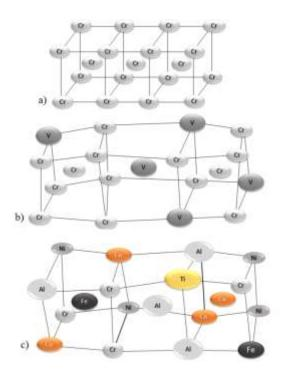


Figure 1. Historical development of engineering materials [18].

According to Yeh's description reported in 2004, elements with a concentration of less than 5% in HEAs are called minor elements [5]. HEAs are designed to have a significantly higher mixture entropy than other alloys, which leads to the formation of solid solutions with simple crystalline phases [8]. HEAs tend to form with simple solid solution phases. These materials accelerate the development of metallic materials and, consequently, the development of high-quality alloys [8, 19]. Figure 2 presents perfect lattice patterns, single alloy lattice patterns and HEA lattice structure, which are formed by a single element composition.

There are different definitions of HEAs in the literature. According to Otto et al., only multicomponent alloys that form true solid solutions should be called HEAs. The reason for this is that intermetallic phase multicomponent alloys do not show the "full" configurational entropy of real solid solutions [20]. Miracle et al., defined HEAs as any alloy with an ideal or regular configurational entropy ( $\Delta S_{conf} \ge 1.5R$  (R=8.314 J·mol<sup>-1</sup>·K<sup>-1</sup>) (R is the gas constant). The  $\Delta S_{conf}$  in the definition refers to the entropy arising from the structure of the alloy that must be overcome in order to allow the formation of different phases in the high-temperature state [9]. In another study,  $\Delta S_{conf} \ge 1.61R$  (R=13.39 J·mol<sup>-1</sup>·K<sup>-1</sup>) was used for the configurational entropy of HEAs [21]. These alloys were called equimolar alloys, equiatomic alloys and multi-component alloys [22]. According to Cantor, some multi-component alloys do not have high entropy properties and therefore it is more accurate to make a general nomenclature as multi-component alloys [23, 24]. Figure 3 shows that the types of alloys based on configurational entropy and Yeh divided alloys into three main groups according to their mixture entropies [2]:

- a) Low entropy alloys are conventional alloys ( $\Delta S_{conf} \le 0.69 R$ ).
- b) Medium entropy alloys include 2-4 main elements. The high entropy effect seen in HEAs that increases the disordered solution phase is less observed in these ( $0.69R \le \Delta S_{conf} \le 1.61R$ ).
- c) **HEAs** include at least 5 main elements ( $\Delta S_{conf} \ge 1.61R$ ).



**Figure 2.** Body-centered cubic cell lattice with a) one element (Cr), b) two elements (Cr, V) and c) six elements (Cr, Ni, Fe, Co, Al, Ti), in which atoms are distributed randomly [25].

Conventional alloys include one main metal and one or two other metals together [5, 16, 17]. HEAs, which were developed after conventional alloys reached maturity, make it available to produce alloys that include five or more metals [5, 17].

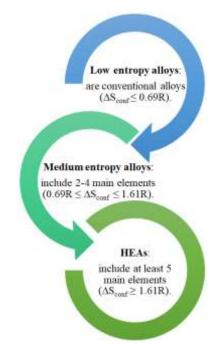
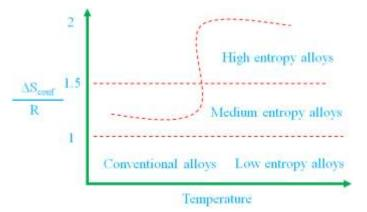
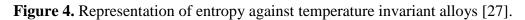


Figure 3. Types of alloys based on configurational entropy.

Alloys of different microstructures and functionalities can be obtained with different compositions of the metals [8, 26]. The Co20Cr20Fe20Mn20Ni20 alloy developed by Cantor in his study is one of the first examples of high entropy alloys, otherwise known as equiatomic multi-component alloys [6, 23]. In addition, the presence of more component elements in an alloy causes it to have a higher configuration entropy. The correlation between temperature and change in configuration enthalpy may be used to classify alloys as shown in Figure 4 [27].





### 2. Factors that Affect the Microstructures and Properties of HEA Materials

When compared with conventional alloys, HEAs have four main effects that give them their distinctive properties and make them so attractive. These are high-entropy, lattice distortion, sluggish diffusion and cocktail effects. These effects significantly affect the microstructure and properties of the alloys. The four main effects of HEAs are given in Figure 5 [8, 22, 28-33].

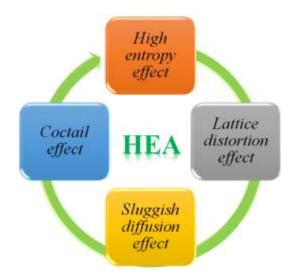


Figure 5. Schematic diagram of the four main core effects of HEAs.

### 2.1. High Entropy Effect

As can be understood from the name of HEAs, high entropy is the first major core effect among of the four main effects. This effect can increase the formation of solution phases and make the microstructure simpler than previously expected. Therefore, this effect has the potential to increase the strength and ductility of the solution phases due to the solution hardening. The high entropy

effect makes it easy to form face-centered cubic cell (FCCs), body-centered cubic cells (BCCs) and hexagonal close-packed cells (HCPs) in the solid solution phases [8, 34].

### **2.2. Lattice Distortion Effect**

HEAs contain many elements in different sizes. Therefore, distortion takes place in the lattice structure. For this reason, these alloys have a great inner stress-strain field. The stress field in these alloys is uneven and as a result, has a local stress gradient that slows the movement of ions and causes sluggish diffusion. This effect is very important in order to have a consistent solid solution phase. If the lattice distortion energy is too high, the crystal structure collapses into the amorphous state [25, 33]. The differences revealed by lattice distortions in the lattice structures are shown in Figure 6.

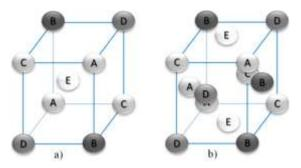


Figure 6. a) BCC and b) FCC crystal structures with five primary elements [28].

In fact, these structures are not surprising as many elements prefer these structures. Due to the structure of the atoms that form HEAs, in a multi-element lattice, the lattice structure is severely impaired as all atoms cannot be symmetrically connected to each other. In such cases, this is called the lattice distortion effect or severe lattice distortion effect of HEAs.

### 2.3. Sluggish Diffusion Effect

It is easy to tell that diffusion in HEAs works slower than it does in conventional alloys. Normally, phase changes are expected to happen during cooling in HEAs, however, this might not happen due to sluggish diffusion. Sluggish atomic diffusion means that the atoms move very slowly. The surrounding of the atoms is also affected by the movement of the atoms. As the local atomic configuration changes, atoms make different bonds with the surrounding atoms and the local potential also changes. Therefore, if an atom bounces to a low-potential state, it becomes trapped there and the time it spends in this state increases. On the other hand, if it jumps to a high-potential state, there is a high chance of it jumping back to its initial position. In both cases, diffusion slows down. This situation does not happen in conventional alloys [33].

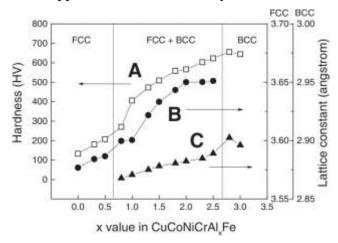


Figure 7. Hardness and lattice constants of the  $CuCoNiCrAl_XFe$  alloy system with different x values: a) Hardness of the CuCoNiCrAl<sub>X</sub>Fe alloy, b) Lattice of the FCC phase, and c) Lattice constant of the BCC phase [5].

### 2.4. Cocktail Effect

HEAs include many elements. In addition to the properties of each element the interactions between these elements also have an effect on the properties of HEAs. Cocktail effects in alloys point out that the properties that cannot be obtained from one element alone can be obtained after many elements are mixed together and give many facilities for materials with different properties. This effect was first suggested by Ranganathan [17]. The cocktail effect in HEAs means that alloy properties can be largely adjusted by changing the composition and adding different alloy elements. One of them Aluminium (Al) alloys is materials of choice in many engineering applications [35, 36]. Figure 7 presents the changes in hardness, lattice structure and lattice constants that occurred by changing the aluminium (Al) content in CuCrCuNiAl<sub>x</sub>Fe HEAs.

### **3. Properties and Utilization Areas of HEAs**

The properties of HEAs are affected by the properties of the metals that constitute them. The following information is presented in the literature about the characteristics of the new generation HEAs and shown in Figure 8.

### **3.1. Thermal Resistivity**

Studies in the literature have reported that HEAs have a high-temperature resistance [12, 13, 17, 37-43]. It has been determined that HEAs are suitable for high-temperature applications due to their sluggish diffusion effect. Additionally, they are more efficient in high-temperature applications compare to superalloys [44]. HEAs have high thermal softening resistance [45-48] and their diffusion effect affects their stability in terms of mechanical properties and microstructure at high temperatures [32, 49].

### **3.2. Thermal Conductivity**

The thermal conductivities of HEAs are very low. It has been reported in the literature that the reason for this is that the distorted lattice structure of these materials has a significant effect on the dissipation of phonons [50].

#### **3.3.** Corrosion and Wear Resistance

In the literature, HEAs are mostly mentioned in relation to their high corrosion and wear resistance properties [7, 12, 13, 17, 37-40, 48, 51-55]. It has been stated that if an element with a self-lubricating effect is added to an alloy, wear resistance can be increased by reducing the friction [56]. In addition, it has been reported that the wear resistance of these materials can be increased by nitration [57, 58]. The addition of titanium (Ti), Al, manganese (Mn), molybdenum (Mo) and niobium (Nb) to HEAs can provide high temperature wear resistance and also increase corrosion resistance [20, 59-61]. Therefore, the materials used in an alloy have a significant role in the determination of abrasion and corrosion resistance [52, 62].

#### 3.4. Hardness

It has been reported that HEAs have high hardness values that vary between 100 Hv and 1100 Hv [12, 13, 17, 37-40, 48]. Alloys that contain Al have been determined to have high hardness values

[33, 63, 64]. Moreover, adding elements such as Ti, Al, Mn, Mo, and Nb to alloys, even in small amounts, has been found to improve their hardness [20, 59-61]. In addition to alloy content, which has a high effect on hardness, it is thought that annealing may also have some effect on this property [34]. The lattice distortion effect in HEAs causes their hardness values to increase [16, 31, 65].

# 3.5. High strength

The strength of HEAs has been mentioned in many studies in the literature [8, 12, 13, 17, 37-40, 66-69]. Strength can be increased by the use of different elements [20, 59-61, 66]. The crystal structure of the HEAs affects their properties. Therefore this structure should be determined according to the desired property [8, 70, 71]. The lattice distortion effect in HEAs causes the hardness and strength values to increase [16, 31, 65].

# **3.6. Electrical and Magnetic Properties**

HEAs are known to have high electrical resistance and good magnetic properties, and therefore, can be used in high-frequency communication inductors [48, 72, 73]. The use of more magnetic elements in alloys causes high magnetization, while the use of elements such as Cr reduces this value [50, 74]. HEAs have high electrical resistance due to the fact that they have high lattice disturbances that distribute electron waves [32, 50, 75].

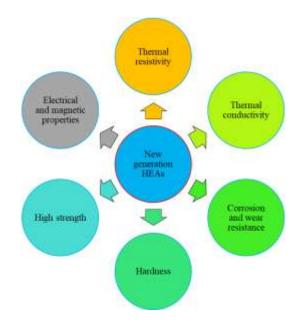


Figure 8. Schematic diagram of the new generation HEAs.

Along with the aforementioned properties, various sources have reported that HEAs have high dimensional stability, high creep resistance and high oxidation resistance [76-78]. HEAs can be used in many industrial areas in which these features are required. In addition, they provide a good alternative in areas where high-temperature resistance, good dimensional stability, high wear and corrosion resistance are needed. Therefore, HEAs are used in many functional and structural applications [32]. As stated by Tong et al., HEAs have "a high potential for applications such as cutting tools, molds, oven parts and mechanical parts which require high strength, thermal stability, abrasion and oxidation resistance, and high temperatures." [5, 12-14, 79].

Due to their high corrosion resistance, HEAs can be used in marine applications, chemical plants etc. [55, 79]. Likewise, as a result of their high corrosion resistance, it is also possible to use them in parts of liquid propellant rockets, which are exposed to high concentration hydrogen peroxide [80].

Owing to their resistance to high temperatures, they are and/or can be used as building materials in power plants, defense and military applications, aerospace materials, industrial furnaces, gas turbine engines, rocket nozzles, nuclear structures and rotating anodes [7, 43, 55, 56, 81-84]. In their study, Zhou et al. stated that HEAs have the potential to become matrix material for tungsten heavy alloys used as kinetic energy bullets [85]. HEAs also can be used in other potential applications in different fields and have become promising advanced materials that satisfy sensitive service conditions, especially in the military, defense and aviation industries [86-88].

### 4. Production Methods of HEAs

As a result of their superior features the popularity of HEAs is increasing day by day. Information on the properties of these alloys, which contain five or more elements, has been given in the previous section. The elements intended to be used in the structure of HEAs must be selected prior to starting their production. In this study, these elements were primarily defined with the help of the standards and information given in the literature. Many parameters are effective in determining the solid solution-forming capabilities of the elements that are selected according to the properties expected from the alloy [89]. In this study, it was important that the atomic diameters, electronegativity values, crystal structures and valence electron densities of the elements were in accordance with the Hume-Rothery rule [79, 90]. However, this alone was not sufficient.

There are a variety of methods that can be used in the production of HEAs [91-93], during which it is possible to carry out mass production with existing equipment and technologies as no special equipment is needed [33]. Three methods, namely solid-state, liquid-state and gas-state mixing [34], are shown in Figure 9.

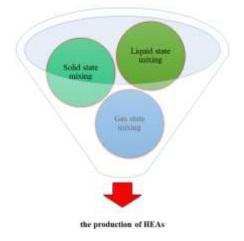


Figure 9. Schematic diagram of the production of HEAs.

It has been examined in three groups as melting and casting method, powder metallurgy method, and deposition techniques [16]. HEAs can be easily fabricated into different forms, such as powders, thin films and bulk materials [94]. The three production stages of HEAs are summarized in Figure 10.

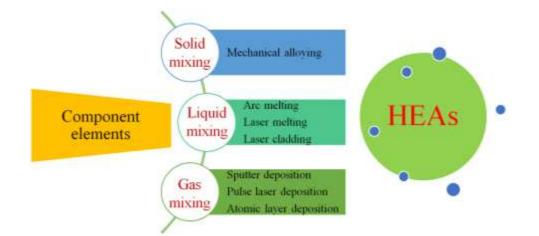


Figure 10. Production stages of HEAs [95].

### 4.1. Solid-State Mixing

Solid-state mixing is called the mechanical alloying (MA) method. By using this method, equimolar HEAs can be formed with ball milling systems [34]. It includes the MA process of elemental mixtures followed by a consolidation process in the production of HEAs from solid state [16]. MA is a solid-state powder production technique that is repeated in a high energy ball mill and involves the cold welding, fragmentation, and recombination of dust particles [8]. Figure 11 presents a schematic diagram of the dust particles during the MA method.

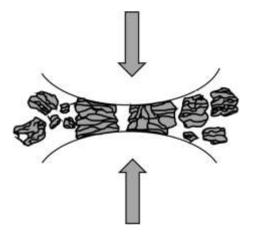


Figure 11. Fracture and welding events during the collision of balls and powders in MA [16].

MA is carried out in three stages. First, the alloy materials are ground to very fine powders in a ball mill, and then using hot isostatic pressing (HIP) the powders are sintered. Finally, a heat treatment is applied to remove the internal stresses that occur during cold compression [96].

MA has several advantages, one of which is the fact that all kinds of materials can be produced including intermetallic compounds with fragile structures and composite ductile metal alloys. However, contamination can occur due to air or device during milling, which is a disadvantage [34].

### 4.2. Liquid-State Mixing


Liquid state mixing includes the methods of arc melting, laser cladding and Bridgman solidification casting. Among these, arc melting is the most used one in the production of HEAs. In arc melting, the liquid materials are mixed in a melting pot. Homogeneity is increased by repeating this process. The disadvantage of arc melting is that it is not an easily controlled process due to rapid solidification. In the production of HEAs using the Bridgman solidification casting method,

microstructure control and feature optimization can be performed, as opposed to normal casting. The laser melting and cladding methods focus on a small area to prevent fractures and voids and, thus, obtain a good microstructure and a strong bond [34].

The vacuum induction method is also used in the production of HEAs in addition to the vacuum arc melting method, which is the most widely used HEA production method. The vacuum arc melting method is a popular method because the temperature (about 3000 °C) released during arc melting is sufficient for melting many metals used in HEA production [16].

The production of HEAs using the arc melting method is achieved by severally melting various elements in the arc melting furnace. The torch temperature of the arc melting furnace can be very high ( $3000 \, ^\circ$ C) and controlled by adjusting the electrical power. Therefore most high melting elements can be mixed in their liquid state using this kind of furnace. This method is suitable for elements with high melting points, however, it can be difficult to achieve composition control as low melting point elements (such as Mg, Zn, and Mn) can easily evaporate [96].

Another limitation of the melting and casting methods is the appearance of a heterogeneous structure with different separation mechanisms caused by low solidification. Figure 12 shows the dendritic and interdendritic structures in the typical solidification microstructure encountered in the production of HEAs using the vacuum arc technique.



**Figure 12.** The microstructure of the Al<sub>0,5</sub>CoCrCuFeNi alloy produced using the vacuum arc melting and casting method [97].

### 4.3. Gas-State Mixing

The gas state mixing method includes physical vapor deposition (PVD). With this method, thin HEA film coatings can be obtained [16, 34]. Magnetron sputtering deposition is the most popular method used to produce HEA films. As can be seen in Figure 13, sputtered atoms close to the atomic fractions of the deposited HEA are thrown from the sputtering gas by atomic or ion bombardment. These sprayed atoms are deposited randomly on the surface to be coated but HEA film nucleation and growth. Therefore microstructure of the HEA films is specified by the parameters including the form of the source material, power, atmosphere composition, base pressure and workpiece temperature [34].

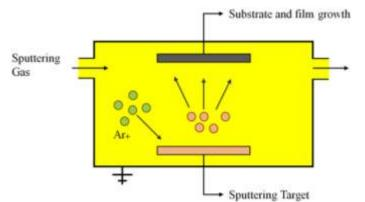


Figure 13. Schematic representation of the magnetron spraying method [34].

#### 5. Recent Progress in HEAs

As mentioned in the previous chapters, HEAs have attracted the attention of material scientists in recent years and numerous studies have been conducted on this subject especially after the 2000s. In this section, important studies of recent years are mentioned briefly and the literature review of the studies is given in Table 1.

Stepanov et al. produced a HfNbTaTiZr HEA, which is one of the most studied BCC phase HEAs by vacuum arc melting method. They homogenized it at 1200 °C and annealed at 600 °C -1000 °C for 1-100 hours. They examined the structure and microhardness of annealed alloy and observed a significant increase in the microhardness as a result of the aging process at 600 °C. After annealing at 600 °C and 800 °C, second HCP phase particles were formed in the BCC matrix. In addition, the effect of precipitation of the second phase particles on the microhardness was also analyzed [98].

Wong et al. investigated how the addition of Mn affected the microstructure and the mechanical and electrochemical properties of  $Al_{0.3}$ CoCrFeNiMn<sub>x</sub> (x= 0, 0.1, and 0.3) HEAs. All of the solutions in the study were simple FCC solid solutions. They reported that after the addition of Mn to the  $Al_{0.3}$ CoCrFeNi alloy, the lattice parameter increased from 3.591 Å to 3.611 Å and the hardness values increased from HV141 to HV156. They also stated that the yield stress increased from 119 MPa to 158 MPa and the ultimate tensile strength increased from 295 MPa to 371 MPa. In accordance with the polarization curves of the alloys, it was indicated that the corrosion resistance increased after the addition of Mn [99].

Seol et al. conducted a study in which they added boron (B) to the equiatomic FeMnCrCoNi and  $Fe_{40}Mn_{40}Cr_{10}Co_{10}$  alloys. They stated that even an addition of around 30 ppm increased the mechanical properties of the alloys. The yield strength increased by 100%, ultimate tensile strength increased by approximately 40%, and ductility was found to be comparable and even higher than the alloys without addition [100].

Yu et al. conducted a study on the high concentration hydrogen peroxide solutions, which are described as the fuel of the future. They examined the corrosive and tribological behavior of AlCoCrFeNi-M HEA against these solutions and studied the wear mechanisms and alloy-structure effect. They reported that it was easier to achieve effective lubrication with HEAs that had low corrosion resistance and high strength. Furthermore, it was noted that the component heterogeneity of different structures could improve corrosion behavior [80].

In the study of Vaidya et al., the phase formation and thermal stability of nanocrystalline CoCrFeNi and CoCrFeMnNi HEAs produced by using the mechanical alloying and subsequent spark plasma sintering (SPS) processes were investigated. As a result, the presence of a single-phase field in the phase diagrams, the similar atomic size of the components and homogeneous structure of the mechanical alloying together allow a high stability FCC phase in the studied nanocrystalline HEAs [101].

Cheng et al. investigated the microstructures and mechanical properties of FeCoCrNiMnAl<sub>x</sub> HEAs produced by the mechanical alloying and hot press sintering processes. The effect of the concentration of Al on the microstructure and mechanical properties was evaluated. The Al-containing alloys were found to include FCC or FCC + BCC two-phase solid solution phases and some  $M_7C_3 + M_{23}C_6$  (M=Cr, Mn, Fe) carbides along with Al<sub>2</sub>O<sub>3</sub> phases. They reported that high Al concentration caused BCC precipitates in the alloy and that the crystalline structure of the matrix solid solution phase changed from FCC to BCC with increasing Al concentration. In addition, they stated that the addition of Al increased strength [102].

Karati et al. conducted a study on the thermal stability of AlCoFeMnNi HEAs. They modified the AlCoCrFeNi alloy by changing Cr with Mn and produced the alloy using the vacuum arc melting method. The as-cast alloy exhibited the B2 phase. Irregular B2 and FCC phases were formed after 50 hours of heat treatment at 1050 °C. They reported that the absence of the embrittling  $\sigma$ -phase would lead to a general application of the alloy [103].

In their study, Mishra et al. synthesized AlCrFeMnNiTi HEA by mechanical alloying and examined the phase formation and the magnetic and corrosion behavior of the produced alloy. They stated that the FCC and BCC phases formed in a simple solid solution as a result of 25 hours of mechanical alloying. According to the DSC analysis, the synthesized AlCrFeMn-NiTi phases were stable up to 550 °C and recrystallization occurred above this temperature. The synthesized HEA was annealed for 1 hour at 700 °C to observe the effect of annealing on phase formation and magnetic characteristics. As a result, it was observed that the BCC phase decreased. They reported that the resultant HEA showed better ferromagnetic properties and that the annealed alloy exhibited good corrosion resistance in a 0.5 M NaCl solution due to the presence of Al [104].

Names	Year	Product	Production	Lattice	Properties Analyzed	Results
Stepanov et al.	2018	HfNbTaTiZr	Vacuum arc melting	BCC	Structure, microhardness	<ul><li>Microhardness increase.</li><li>Hardening effect low.</li></ul>
Wong et al.	2018	Al <sub>0.3</sub> CoCrFeNiMn <sub>x</sub>	Induction melting and casting in air	FCC	Microstructure, mechanical, electrochemical properties	- Addition of Mn to alloy increases mechanical properties.
Seol et al.	2018	$Fe_{40}Mn_{40}Cr_{10}Co_{10}$	Cast in a vacuum induction furnace	FCC	Corrosive, tribological	- Improve mechanical properties.
Yu et al.	2019	AlCoCrFeNi-M	Arc-melting	BCC, B2	Wear mechanism, structure effect	<ul> <li>Improve tribological properties.</li> </ul>
Vaidya et al.	2019	CoCrFeMnNi	MA, SPS	FCC	MA powders and SPS pellets	- High stability FCC.
Cheng et al.	2019	FeCoCrNiMnAl <sub>x</sub>	MA, hot press sintering	FCC + BCC	Microstructure, mechanical properties	<ul><li>FCC to BCC with increasing Al concentration.</li><li>Al increase strength.</li></ul>
Karati et al.	2019	AlCoFeMnNi	Vacuum arc melting	B2 + FCC	Thermal stability Behaviour	- Absence of the embrittling σ-phase.
Mishra et al.	2019	AlCrFeMnNiTi	МА	FCC + BCC	Phase formation, magnetic characteristics	- Good corrosion resistance.

Table1. Literature summary of the research studies on HEAs materials.

### 6. Conclusions

Up until now, most conventional alloys have been based on a single element and are usually added to conventional materials to improve their strength, ductility, hardness and high-temperature wear. HEAs are a new phenomenon of advanced materials with unique properties. The superior properties of HEAs are what have made these materials very popular and of significant interest in recent years. Most researcher/scientists who have studied HEAs have focused on five or more metallic elements to improve a new concept of engineering alloys for the future. In this study, information regarding the definitions, properties, production methods, application areas and technological applications of HEAs were given in detail. Contemporary innovative advances and this new area, where there is a high potential to provide HEAs with superior features, offers us a broad perspective in the development of new materials and properties, particularly in the military, aviation and defense industry applications, and aerospace technologies. It is foreseen that the use of HEAs will increase in the near future due to these developments.

## References

- [1]. Zhang, Y. and Y.J. Zhou. Solid solution formation criteria for high entropy alloys. in Materials science forum. 2007. Trans Tech Publ.
- [2]. Yeh, J.W., Y.L. Chen, S.J. Lin, and S.K. Chen. High-entropy alloys-a new era of exploitation. in Materials Science Forum. 2007. Trans Tech Publ.
- [3]. Lu, Y., X. Gao, Y. Dong, T. Wang, H.L. Chen, H. Maob, et al., Preparing bulk ultrafinemicrostructure high-entropy alloys via direct solidification. Nanoscale, 2018. 10(4): p. 1912-1919 DOI: 10.1039/c7nr07281c.
- [4]. He, F., Z. Wang, Y. Li, Q. Wu, J. Li, J. Wang, et al., Kinetic ways of tailoring phases in high entropy alloys. Sci Rep, 2016. 6: p. 34628 DOI: 10.1038/srep34628.
- [5]. Yeh, J.W., S.K. Chen, S.J. Lin, J.Y. Gan, T.S. Chin, T.T. Shun, et al., Nanostructured highentropy alloys with multiple principal elements: Novel alloy design concepts and outcomes. Advanced Engineering Materials, 2004. 6(5): p. 299-303 DOI: 10.1002/adem.200300567.
- [6]. Cantor, B., I.T.H. Chang, P. Knight, and A.J.B. Vincent, Microstructural development in equiatomic multicomponent alloys. Materials Science and Engineering a-Structural Materials Properties Microstructure and Processing, 2004. 375: p. 213-218 DOI: 10.1016/j.msea.2003.10.257.
- [7]. Ye, Y.F., Q. Wang, J. Lu, C.T. Liu, and Y. Yang, High-entropy alloy: challenges and prospects. Materials Today, 2016. 19(6): p. 349-362 DOI: 10.1016/j.mattod.2015.11.026.
- [8]. Zhang, Y., T.T. Zuo, Z. Tang, M.C. Gao, K.A. Dahmen, P.K. Liaw, et al., Microstructures and properties of high-entropy alloys. Progress in Materials Science, 2014. 61: p. 1-93.
- [9]. Miracle, D.B., J.D. Miller, O.N. Senkov, C. Woodward, M.D. Uchic, and J. Tiley, Exploration and Development of High Entropy Alloys for Structural Applications. Entropy, 2014. 16(1): p. 494-525 DOI: 10.3390/e16010494.
- [10]. Smith, C.S., Four outstanding researches in metallurgical history. 1963.
- [11]. Chen, T.K., T.T. Shun, J.W. Yeh, and M.S. Wong, Nanostructured nitride films of multielement high-entropy alloys by reactive DC sputtering. Surface & Coatings Technology, 2004. 188: p. 193-200 DOI: 10.1016/j.surfcoat.2004.08.023.
- [12]. Hsu, C.-Y., J.-W. Yeh, S.-K. Chen, and T.-T. Shun, Wear resistance and high-temperature compression strength of Fcc CuCoNiCrAl 0.5 Fe alloy with boron addition. Metallurgical and Materials Transactions A, 2004. 35(5): p. 1465-1469.
- [13]. Huang, P.K., J.W. Yeh, T.T. Shun, and S.K. Chen, Multi-principal-element alloys with improved oxidation and wear resistance for thermal spray coating. Advanced Engineering Materials, 2004. 6(1-2): p. 74-78 DOI: 10.1002/adem.200300507.
- [14]. Yeh, J.W., S.K. Chen, J.Y. Gan, S.J. Lin, T.S. Chin, T.T. Shun, et al., Formation of simple crystal structures in Cu-Co-Ni-Cr-Al-Fe-Ti-V alloys with multiprincipal metallic elements. Metallurgical and Materials Transactions a-Physical Metallurgy and Materials Science, 2004. 35A(8): p. 2533-2536 DOI: DOI 10.1007/s11661-006-0234-4.
- [15]. Huang, K.-H. and J. Yeh, A study on the multicomponent alloy systems containing equalmole elements. Hsinchu: National Tsing Hua University, 1996.
- [16]. Murty, B.S., J.-W. Yeh, and S. Ranganathan, High-entropy alloys. 2014: Butterworth-Heinemann ISBN: 0128005262.

- [17]. Ranganathan, S., Alloyed pleasures: Multimetallic cocktails. Current Science, 2003. 85(10): p. 1404-1406.
- [18]. He, Q., Z. Ding, Y. Ye, and Y. Yang, Design of high-entropy alloy: a perspective from nonideal mixing. JOM, 2017. 69(11): p. 2092-2098.
- [19]. Qin, G., S. Wang, R.R. Chen, X. Gong, L. Wang, Y.Q. Su, et al., Microstructures and mechanical properties of Nb-alloyed CoCrCuFeNi high-entropy alloys. Journal of Materials Science & Technology, 2018. 34(2): p. 365-369 DOI: 10.1016/j.jmst.2017.11.007.
- [20]. Otto, F., Y. Yang, H. Bei, and E.P. George, Relative effects of enthalpy and entropy on the phase stability of equiatomic high-entropy alloys. Acta Materialia, 2013. 61(7): p. 2628-2638 DOI: 10.1016/j.actamat.2013.01.042.
- [21]. Zaddach, A.J., Physical Properties of NiFeCrCo-based High-Entropy Alloys. 2015.
- [22]. Pickering, E.J. and N.G. Jones, High-entropy alloys: a critical assessment of their founding principles and future prospects. International Materials Reviews, 2016. 61(3): p. 183-202 DOI: 10.1080/09506608.2016.1180020.
- [23]. Alotaibi, S., Microstructure and Mechanical Properties of CoCrFeMnNi High Entropy Alloy. 2017, UC San Diego.
- [24]. Cantor, B., Multicomponent and high entropy alloys. Entropy, 2014. 16(9): p. 4749-4768.
- [25]. Zhang, Y., Y.J. Zhou, J.P. Lin, G.L. Chen, and P.K. Liaw, Solid-solution phase formation rules for multi-component alloys. Advanced Engineering Materials, 2008. 10(6): p. 534-538 DOI: 10.1002/adem.200700240.
- [26]. Yang, X. and Y. Zhang, Prediction of high-entropy stabilized solid-solution in multicomponent alloys. Materials Chemistry and Physics, 2012. 132(2-3): p. 233-238 DOI: 10.1016/j.matchemphys.2011.11.021.
- [27]. Chikumba, S. and V.V. Rao. High entropy alloys: Development and applications [C]. in Proceedings of the 7th International Conference on Latest Trends in Engineering & Technology (ICLTET'2015). Irene, Pretoria. 2015.
- [28]. Miracle, D.B. and O.N. Senkov, A critical review of high entropy alloys and related concepts. Acta Materialia, 2017. 122: p. 448-511 DOI: 10.1016/j.actamat.2016.08.081.
- [29]. Toda-Caraballo, I. and P.E.J. Rivera-Diaz-del-Castillo, A criterion for the formation of high entropy alloys based on lattice distortion. Intermetallics, 2016. 71: p. 76-87 DOI: 10.1016/j.intermet.2015.12.011.
- [30]. Guo, S., Q. Hu, C. Ng, and C. Liu, More than entropy in high-entropy alloys: forming solid solutions or amorphous phase. Intermetallics, 2013. 41: p. 96-103.
- [31]. Yeh, J.W., Alloy Design Strategies and Future Trends in High-Entropy Alloys. Jom, 2013. 65(12): p. 1759-1771 DOI: 10.1007/s11837-013-0761-6.
- [32]. Jien-Wei, Y., Recent progress in high entropy alloys. Ann. Chim. Sci. Mat, 2006. 31(6): p. 633-648.
- [33]. Tsai, M.H. and J.W. Yeh, High-Entropy Alloys: A Critical Review. Materials Research Letters, 2014. 2(3): p. 107-123 DOI: 10.1080/21663831.2014.912690.
- [34]. Gao, M.C., J.-W. Yeh, P.K. Liaw, and Y. Zhang, High-Entropy Alloys. 2016: Springer
- [35]. Sezer, H. and S. Fidan, Solid particle erosion effects on surface plastic deformation of alüminum alloy. El-Cezerî Journal of Science and Engineering, 2018. 5(1): p. 243-250.
- [36]. KURT, H.İ., Optimization of tensile strength of Al alloys with Mg and Ti. El-Cezeri Journal of Science and Engineering, 2017. 4(1).
- [37]. Lucas, M.S., L. Mauger, J.A. Munoz, Y.M. Xiao, A.O. Sheets, S.L. Semiatin, et al., Magnetic and vibrational properties of high-entropy alloys. Journal of Applied Physics, 2011. 109(7): p. 07E307 DOI: Artn 07e30710.1063/1.3538936.
- [38]. Zheng, Z.Y., X.C. Li, C. Zhang, and J.C. Li, Microstructure and corrosion behaviour of FeCoNiCuSnx high entropy alloys. Materials Science and Technology, 2015. 31(10): p. 1148-1152 DOI: 10.1179/1743284714Y.0000000730.
- [39]. Tan, X.R., R.F. Zhao, B. Ren, Q. Zhi, G.P. Zhang, and Z.X. Liu, Effects of hot pressing temperature on microstructure, hardness and corrosion resistance of Al2NbTi3V2Zr high-

entropy alloy. Materials Science and Technology, 2016. 32(15): p. 1582-1591 DOI: 10.1080/02670836.2015.1132548.

- [40]. Zhao, J.H., X.L. Ji, Y.P. Shan, Y. Fu, and Z. Yao, On the microstructure and erosioncorrosion resistance of AlCrFeCoNiCu high-entropy alloy via annealing treatment. Materials Science and Technology, 2016. 32(12): p. 1271-1275 DOI: 10.1080/02670836.2015.1116494.
- [41]. Lee, C., G. Song, M.C. Gao, R. Feng, P.Y. Chen, J. Brechtl, et al., Lattice distortion in a strong and ductile refractory high-entropy alloy. Acta Materialia, 2018. 160: p. 158-172 DOI: 10.1016/j.actamat.2018.08.053.
- [42]. Senkov, O.N., G.B. Wilks, D.B. Miracle, C.P. Chuang, and P.K. Liaw, Refractory highentropy alloys. Intermetallics, 2010. 18(9): p. 1758-1765 DOI: 10.1016/j.intermet.2010.05.014.
- [43]. Senkov, O.N., D.B. Miracle, K.J. Chaput, and J.P. Couzinie, Development and exploration of refractory high entropy alloys-A review. Journal of Materials Research, 2018. 33(19): p. 3092-3128 DOI: 10.1557/jmr.2018.153.
- [44]. Paul, T.R., I.V. Belova, and G.E. Murch, Analysis of diffusion in high entropy alloys. Materials Chemistry and Physics, 2018. 210: p. 301-308 DOI: 10.1016/j.matchemphys.2017.06.039.
- [45]. Chen, S.T., W.Y. Tang, Y.F. Kuo, S.Y. Chen, C.H. Tsau, T.T. Shun, et al., Microstructure and properties of age-hardenable AlxCrFe1.5MnNi0.5 alloys. Materials Science and Engineering a-Structural Materials Properties Microstructure and Processing, 2010. 527(21-22): p. 5818-5825 DOI: 10.1016/j.msea.2010.05.052.
- [46]. Hsu, C.Y., C.C. Juan, W.R. Wang, T.S. Sheu, J.W. Yeh, and S.K. Chen, On the superior hot hardness and softening resistance of AlCoCrxFeMo0.5Ni high-entropy alloys. Materials Science and Engineering a-Structural Materials Properties Microstructure and Processing, 2011. 528(10-11): p. 3581-3588 DOI: 10.1016/j.msea.2011.01.072.
- [47]. Tsai, M.H., H. Yuan, G.M. Cheng, W.Z. Xu, W.W.W. Jian, M.H. Chuang, et al., Significant hardening due to the formation of a sigma phase matrix in a high entropy alloy. Intermetallics, 2013. 33: p. 81-86 DOI: 10.1016/j.intermet.2012.09.022.
- [48]. Wu, W.-H., C.-C. Yang, and L. Yeh. Industrial development of high-entropy alloys. in Annales De Chimie-Science Des Materiaux. 2006. Paris; New York: Masson, 1978-.
- [49]. Tsai, K.Y., M.H. Tsai, and J.W. Yeh, Sluggish diffusion in Co-Cr-Fe-Mn-Ni high-entropy alloys. Acta Materialia, 2013. 61(13): p. 4887-4897 DOI: 10.1016/j.actamat.2013.04.058.
- [50]. Tsai, M.H., Physical Properties of High Entropy Alloys. Entropy, 2013. 15(12): p. 5338-5345 DOI: 10.3390/e15125338.
- [51]. Chen, M.-R., S.-J. Lin, J.-W. Yeh, M.-H. Chuang, S.-K. Chen, and Y.-S. Huang, Effect of vanadium addition on the microstructure, hardness, and wear resistance of Al 0.5 CoCrCuFeNi high-entropy alloy. Metallurgical and Materials Transactions A, 2006. 37(5): p. 1363-1369.
- [52]. Chuang, M.H., M.H. Tsai, W.R. Wang, S.J. Lin, and J.W. Yeh, Microstructure and wear behavior of AlxCo1.5CrFeNi1.5Tiy high-entropy alloys. Acta Materialia, 2011. 59(16): p. 6308-6317 DOI: 10.1016/j.actamat.2011.06.041.
- [53]. Chou, Y.L., J.W. Yeh, and H.C. Shih, The effect of molybdenum on the corrosion behaviour of the high-entropy alloys Co1.5CrFeNi1.5Ti0.5Mox in aqueous environments. Corrosion Science, 2010. 52(8): p. 2571-2581 DOI: 10.1016/j.corsci.2010.04.004.
- [54]. Lee, C., Y. Chen, C. Hsu, J. Yeh, and H. Shih, The effect of boron on the corrosion resistance of the high entropy alloys Al0. 5CoCrCuFeNiB x. Journal of the Electrochemical Society, 2007. 154(8): p. C424-C430.
- [55]. Shi, Y.Z., B. Yang, and P.K. Liaw, Corrosion-Resistant High-Entropy Alloys: A Review. Metals, 2017. 7(2): p. 43 DOI: Artn 43
- 10.3390/Met7020043.

- [56]. Zhang, A.J., J.S. Han, B. Su, and J.H. Meng, A novel CoCrFeNi high entropy alloy matrix self-lubricating composite. Journal of Alloys and Compounds, 2017. 725: p. 700-710 DOI: 10.1016/j.jallcom.2017.07.197.
- [57]. Middleburgh, S.C., D.M. King, G.R. Lumpkin, M. Cortie, and L. Edwards, Segregation and migration of species in the CrCoFeNi high entropy alloy. Journal of Alloys and Compounds, 2014. 599: p. 179-182 DOI: 10.1016/j.jallcom.2014.01.135.
- [58]. Tang, W.Y. and J.W. Yeh, Effect of Aluminum Content on Plasma-Nitrided Al (x) CoCrCuFeNi High-Entropy Alloys. Metallurgical and Materials Transactions a-Physical Metallurgy and Materials Science, 2009. 40A(6): p. 1479-1486 DOI: 10.1007/s11661-009-9821-5.
- [59]. Rao, Z.Y., X. Wang, J. Zhu, X.H. Chen, L. Wang, J.J. Si, et al., Affordable FeCrNiMnCu high entropy alloys with excellent comprehensive tensile properties. Intermetallics, 2016. 77: p. 23-33 DOI: 10.1016/j.intermet.2016.06.011.
- [60]. Cheng, J.B., X.B. Liang, and B.S. Xu, Effect of Nb addition on the structure and mechanical behaviors of CoCrCuFeNi high-entropy alloy coatings. Surface & Coatings Technology, 2014. 240: p. 184-190 DOI: 10.1016/j.surfcoat.2013.12.053.
- [61]. Verma, A., P. Tarate, A.C. Abhyankar, M.R. Mohape, D.S. Gowtam, V.P. Deshmukh, et al., High temperature wear in CoCrFeNiCux high entropy alloys: The role of Cu. Scripta Materialia, 2019. 161: p. 28-31 DOI: 10.1016/j.scriptamat.2018.10.007.
- [62]. Banerjee, A., V. Tungala, K. Sala, K. Biswas, and J. Maity, A Comparative Study on the Dry Sliding Wear Behavior of Mild Steel and 6061Al-15wt.% SiCp Composite. Journal of Materials Engineering and Performance, 2015. 24(6): p. 2303-2311 DOI: 10.1007/s11665-015-1508-z.
- [63]. Tang, Z., M.C. Gao, H.Y. Diao, T.F. Yang, J.P. Liu, T.T. Zuo, et al., Aluminum Alloying Effects on Lattice Types, Microstructures, and Mechanical Behavior of High-Entropy Alloys Systems. Jom, 2013. 65(12): p. 1848-1858 DOI: 10.1007/s11837-013-0776-z.
- [64]. Kube, S.A., S. Sohn, D. Uhl, A. Datye, A. Mehta, and J. Schroers, Phase selection motifs in High Entropy Alloys revealed through combinatorial methods: Large atomic size difference favors BCC over FCC. Acta Materialia, 2019. 166: p. 677-686 DOI: 10.1016/j.actamat.2019.01.023.
- [65]. Yeh, J.W., S.Y. Chang, Y.D. Hong, S.K. Chen, and S.J. Lin, Anomalous decrease in X-ray diffraction intensities of Cu-Ni-Al-Co-Cr-Fe-Si alloy systems with multi-principal elements. Materials Chemistry and Physics, 2007. 103(1): p. 41-46 DOI: 10.1016/j.matchemphys.2007.01.003.
- [66]. Gludovatz, B., A. Hohenwarter, D. Catoor, E.H. Chang, E.P. George, and R.O. Ritchie, A fracture-resistant high-entropy alloy for cryogenic applications. Science, 2014. 345(6201): p. 1153-8 DOI: 10.1126/science.1254581.
- [67]. Zhou, Y., Y. Zhang, Y. Wang, and G. Chen, Solid solution alloys of Al Co Cr Fe Ni Ti x with excellent room-temperature mechanical properties. Applied physics letters, 2007. 90(18): p. 181904.
- [68]. Zhu, J.M., H.M. Fu, H.F. Zhang, A.M. Wang, H. Li, and Z.Q. Hu, Microstructures and compressive properties of multicomponent AlCoCrFeNiMox alloys. Materials Science and Engineering a-Structural Materials Properties Microstructure and Processing, 2010. 527(26): p. 6975-6979 DOI: 10.1016/j.msea.2010.07.028.
- [69]. Tong, C.-J., M.-R. Chen, J.-W. Yeh, S.-J. Lin, S.-K. Chen, T.-T. Shun, et al., Mechanical performance of the Al x CoCrCuFeNi high-entropy alloy system with multiprincipal elements. Metallurgical and Materials Transactions A, 2005. 36(5): p. 1263-1271.
- [70]. Wang, F., Y. Zhang, G. Chen, and H.A. Davies, Tensile and compressive mechanical behavior of a CoCrCuFeNiAl 0.5 high entropy alloy. International Journal of Modern Physics B, 2009. 23(06n07): p. 1254-1259.
- [71]. Guo, S., Phase selection rules for cast high entropy alloys: an overview. Materials Science and Technology, 2015. 31(10): p. 1223-1230 DOI: 10.1179/1743284715Y.0000000018.

- [72]. Zhang, K.B., Z.Y. Fu, J.Y. Zhang, J. Shi, W.M. Wang, H. Wang, et al., Annealing on the structure and properties evolution of the CoCrFeNiCuAl high-entropy alloy. Journal of Alloys and Compounds, 2010. 502(2): p. 295-299 DOI: 10.1016/j.jallcom.2009.11.104.
- [73]. Singh, S., N. Wanderka, K. Kiefer, K. Siemensmeyer, and J. Banhart, Effect of decomposition of the Cr-Fe-Co rich phase of AlCoCrCuFeNi high entropy alloy on magnetic properties. Ultramicroscopy, 2011. 111(6): p. 619-22 DOI: 10.1016/j.ultramic.2010.12.001.
- [74]. Zhang, Y., T. Zuo, Y. Cheng, and P.K. Liaw, High-entropy alloys with high saturation magnetization, electrical resistivity, and malleability. Sci Rep, 2013. 3: p. 1455 DOI: 10.1038/srep01455.
- [75]. Chou, H.-P., Y.-S. Chang, S.-K. Chen, and J.-W. Yeh, Microstructure, thermophysical and electrical properties in AlxCoCrFeNi (0≤x≤2) high-entropy alloys. Materials Science and Engineering: B, 2009. 163(3): p. 184-189 DOI: 10.1016/j.mseb.2009.05.024.
- [76]. Murty, B.S., J.-W. Yeh, S. Ranganathan, and P. Bhattacharjee, High-entropy alloys. 2019: Elsevier ISBN: 0128160683.
- [77]. Chen, M., L. Lan, X. Shi, H. Yang, M. Zhang, and J. Qiao, The tribological properties of Al0. 6CoCrFeNi high-entropy alloy with the σ phase precipitation at elevated temperature. Journal of Alloys and Compounds, 2019. 777: p. 180-189.
- [78]. Jadhav, M., S. Singh, M. Srivastava, and G.V. Kumar, An investigation on high entropy alloy for bond coat application in thermal barrier coating system. Journal of Alloys and Compounds, 2019. 783: p. 662-673.
- [79]. Tong, C.-J., Y.-L. Chen, J.-W. Yeh, S.-J. Lin, S.-K. Chen, T.-T. Shun, et al., Microstructure characterization of Al x CoCrCuFeNi high-entropy alloy system with multiprincipal elements. Metallurgical and Materials Transactions A, 2005. 36(4): p. 881-893.
- [80]. Yu, Y., J. Wang, J. Yang, Z.H. Qiao, H.T. Duan, J.S. Li, et al., Corrosive and tribological behaviors of AlCoCrFeNi-M high entropy alloys under 90 wt. % H2O2 solution. Tribology International, 2019. 131: p. 24-32 DOI: 10.1016/j.triboint.2018.10.012.
- [81]. Wang, W.R., W.L. Wang, and J.W. Yeh, Phases, microstructure and mechanical properties of AlxCoCrFeNi high-entropy alloys at elevated temperatures. Journal of Alloys and Compounds, 2014. 589: p. 143-152 DOI: 10.1016/j.jallcom.2013.11.084.
- [82]. Wang, Z.J., S. Guo, and C.T. Liu, Phase Selection in High-Entropy Alloys: From Nonequilibrium to Equilibrium. Jom, 2014. 66(10): p. 1966-1972 DOI: 10.1007/s11837-014-0953-8.
- [83]. Gali, A. and E.P. George, Tensile properties of high- and medium-entropy alloys. Intermetallics, 2013. 39: p. 74-78 DOI: 10.1016/j.intermet.2013.03.018.
- [84]. Ashby, M.F., H. Shercliff, and D. Cebon, Materials: engineering, science, processing and design. 2018: Butterworth-Heinemann ISBN: 0081023774.
- [85]. Zhou, S.C., Y.J. Liang, Y.C. Zhu, R.Z. Jian, B.P. Wang, Y.F. Xue, et al., High entropy alloy: A promising matrix for high-performance tungsten heavy alloys. Journal of Alloys and Compounds, 2019. 777: p. 1184-1190 DOI: 10.1016/j.jallcom.2018.11.089.
- [86]. Ge, S., H. Fu, L. Zhang, H. Mao, H. Li, A. Wang, et al., Effects of Al addition on the microstructures and properties of MoNbTaTiV refractory high entropy alloy. Materials Science and Engineering: A, 2020: p. 139275.
- [87]. Hawkins, M.C., S. Thomas, R. Hixson, N. Li, and S. Fensin. High velocity impact of an Fe/Cr/Mn/Ni high entropy alloy. in Proceedings of the 2019 Hypervelocity Impact Symposium HVIS2019. 2019. Nevada National Security Site/Mission Support and Test Services LLC.
- [88]. Shuang, S., Z.Y. Ding, D. Chung, S.Q. Shi, and Y. Yang, Corrosion resistant nanostructured eutectic high entropy alloy. Corrosion Science, 2020. 164: p. 108315 DOI: <u>https://doi.org/10.1016/j.corsci.2019.108315</u>.
- [89]. Cahn, R. and P. Hassen, Solidification. Physical metallurgy, 1996. 1: p. 670-844.
- [90]. Reed-Hill, R.E., R. Abbaschian, and R. Abbaschian, Physical metallurgy principles. 1973.

- [91]. Ma, S., S. Zhang, M. Gao, P. Liaw, and Y. Zhang, A successful synthesis of the CoCrFeNiAl 0.3 single-crystal, high-entropy alloy by Bridgman solidification. Jom, 2013. 65(12): p. 1751-1758.
- [92]. Ye, X., M. Ma, W. Liu, L. Li, M. Zhong, Y. Liu, et al., Synthesis and Characterization of High-Entropy Alloy Al. Advances in Materials Science and Engineering, 2011. 2011.
- [93]. Novak, T.G., H.D. Vora, R.S. Mishra, M.L. Young, and N.B. Dahotre, Synthesis of Al 0.5 CoCrCuFeNi and Al 0.5 CoCrFeMnNi High-Entropy Alloys by Laser Melting. Metallurgical and Materials Transactions B, 2014. 45(5): p. 1603-1607.
- [94]. Jiang, Z., W. Chen, Z. Xia, W. Xiong, and Z. Fu, Influence of synthesis method on microstructure and mechanical behavior of Co-free AlCrFeNi medium-entropy alloy. Intermetallics, 2019. 108: p. 45-54.
- [95]. Zhang, W., P.K. Liaw, and Y. Zhang, Science and technology in high-entropy alloys. Science China Materials, 2018. 61(1): p. 2-22.
- [96]. Alaneme, K.K., M.O. Bodunrin, and S.R. Oke, Processing, alloy composition and phase transition effect on the mechanical and corrosion properties of high entropy alloys: a review. Journal of Materials Research and Technology, 2016. 5(4): p. 384-393.
- [97]. Hemphill, M.A., T. Yuan, G. Wang, J. Yeh, C. Tsai, A. Chuang, et al., Fatigue behavior of Al0. 5CoCrCuFeNi high entropy alloys. Acta Materialia, 2012. 60(16): p. 5723-5734.
- [98]. Stepanov, N.D., N.Y. Yurchenko, S.V. Zherebtsov, M.A. Tikhonovsky, and G.A. Salishchev, Aging behavior of the HfNbTaTiZr high entropy alloy. Materials Letters, 2018. 211: p. 87-90 DOI: 10.1016/j.matlet.2017.09.094.
- [99]. Wong, S.K., T.T. Shun, C.H. Chang, and C.F. Lee, Microstructures and properties of Al0.3CoCrFeNiMnx high entropy alloys. Materials Chemistry and Physics, 2018. 210: p. 146-151 DOI: 10.1016/j.matchemphys.2017.07.085.
- [100]. Seol, J.B., J.W. Bae, Z.M. Li, J.C. Han, J.G. Kim, D. Raabe, et al., Boron doped ultrastrong and ductile high-entropy alloys. Acta Materialia, 2018. 151: p. 366-376 DOI: 10.1016/j.actamat.2018.04.004.
- [101]. Vaidya, M., A. Karati, A. Marshal, K.G. Pradeep, and B.S. Murty, Phase evolution and stability of nanocrystalline CoCrFeNi and CoCrFeMnNi high entropy alloys. Journal of Alloys and Compounds, 2019. 770: p. 1004-1015 DOI: 10.1016/j.jallcom.2018.08.200.
- [102]. Cheng, H., X.Q. Liu, Q.H. Tang, W.G. Wang, X.H. Yan, and P.Q. Dai, Microstructure and mechanical properties of FeCoCrNiMnAlx high-entropy alloys prepared by mechanical alloying and hot-pressed sintering. Journal of Alloys and Compounds, 2019. 775: p. 742-751 DOI: 10.1016/j.jallcom.2018.10.168.
- [103]. Karati, A., K. Guruvidyathri, V.S. Hariharan, and B.S. Murty, Thermal stability of AlCoFeMnNi high-entropy alloy. Scripta Materialia, 2019. 162: p. 465-467 DOI: 10.1016/j.scriptamat.2018.12.017.
- [104]. Mishra, R.K., P.P. Sahay, and R.R. Shahi, Alloying, magnetic and corrosion behavior of AlCrFeMnNiTi high entropy alloy. Journal of Materials Science, 2019. 54(5): p. 4433-4443 DOI: 10.1007/s10853-018-3153-z.