Turkish Journal of Zoology

Volume 42 | Number 1

Article 8

1-1-2018

Impacts of environmental factors on zooplankton taxonomic diversity in coastal lagoons in Turkey

NURAY AKBULUT

ÜLKÜ NİHAN TAVŞANOĞLU

Follow this and additional works at: https://journals.tubitak.gov.tr/zoology

Part of the Zoology Commons

Recommended Citation

AKBULUT, NURAY and TAVŞANOĞLU, ÜLKÜ NİHAN (2018) "Impacts of environmental factors on zooplankton taxonomic diversity in coastal lagoons in Turkey," *Turkish Journal of Zoology*: Vol. 42: No. 1, Article 8. https://doi.org/10.3906/zoo-1704-37 Available at: https://journals.tubitak.gov.tr/zoology/vol42/iss1/8

This Article is brought to you for free and open access by TÜBİTAK Academic Journals. It has been accepted for inclusion in Turkish Journal of Zoology by an authorized editor of TÜBİTAK Academic Journals. For more information, please contact academic.publications@tubitak.gov.tr.



Turkish Journal of Zoology

http://journals.tubitak.gov.tr/zoology/

Research Article

Impacts of environmental factors on zooplankton taxonomic diversity in coastal lagoons in Turkey

Nuray EMİR AKBULUT^{1,}*, Ülkü Nihan TAVŞANOĞLU²

¹Department of Biology, Faculty of Science, Hacettepe University, Ankara, Turkey ²Department of Biotechnology, Faculty of Science, Bartin University, Bartin, Turkey

Received: 14.04.2017	•	Accepted/Published Online: 20.09.2017	٠	Final Version: 10.01.2018	
----------------------	---	---------------------------------------	---	---------------------------	--

Abstract: Lagoons are valuable ecosystems providing various services, such as fishing, recreational activities, and land reclamation, as well as hosting high biodiversity. Although lagoons in Turkey cover a coastal area of more than 36,000 ha, few studies of them have been conducted. Therefore, two lagoons (Dalyan and Arapçiftliği) located on the coast of the Sea of Marmara in the Kocaçay Delta, which is under intense anthropogenic pressure, were investigated between November 2013 and March 2015 to examine the effects of environmental factors on taxonomic diversity. In addition, ongoing high nutrient flow from the Karacabey region triggers eutrophication in the lagoons, thus causing low water transparency. In both lagoons, the zooplankton assemblages were mainly dominated by cosmopolite and eurytopic taxa. Calanoid copepod *Acartia clausi* was the dominant species in both lagoons and showed seasonal variation, while no seasonality appeared in nauplii. The high abundance of rotifer species of the genera *Keratella* and *Brachionus* reflects the harsh conditions in the lagoons, caused by cultural eutrophication, dystrophy, and salinity increase and also by the temperature-enhanced decrease in zooplankton evenness and richness. Flushing rate, precipitation, high temperature, and salinity influence the species composition, which shifted to a greater dominance by hypoxia/salinity-tolerant zooplankters, resulting in lower species diversity in the lagoons.

Key words: Zooplankton, lagoon, species diversity, salinity, Mediterranean

1. Introduction

Coastal lagoons are transitional zones between the landscape and the sea and are often considered as hotspots for biodiversity and usage for transportation, recreation, and food production (aquaculture) (Anthony et al., 2009). Mediterranean coastal lagoons are strongly influenced by natural disturbances such as flooding and summer drought, which result in fluctuations of water temperature, salinity, and trophic state (Cataudella et al., 2015). In addition, the structure and function of these highly resilient and productive systems are further subjected to anthropogenic activities. Land-use change, fluctuations of ground and surface water sources, sedimentation, overfishing, and water pollution have significant impacts on lagoons (EPA, 2007; Khan, 2007; Bilkovic and Roggero, 2008; Hollister et al., 2008).

According to climate change projections, ongoing changes in temperature and precipitation patterns are expected to increase the occurrence of extreme events such as reduction in runoff, particularly in the Mediterranean climate zone (IPCC, 2007, 2014; Giorgi and Lionello, 2008; Pekel et al., 2016). In addition, changes in precipitation patterns can have severe impacts on lagoons due to the modification of freshwater inputs and salinity changes via sea water intrusion as a result of sea-level rise (Schallenberg et al., 2003; Milly et al., 2005). The phenology of aquatic organisms (e.g., becoming active earlier for zooplankton) will also be affected by temperature increases (Edwards and Richardson, 2004). Since zooplankton has a quick response to natural disturbances occurring in lagoons, it may be very useful for the monitoring of environmental changes in these systems. In the food web, zooplankters act not only as consumers of primary producers but also as food for invertebrate organisms (Hoxmeier and Wahl, 2004; Piasecki et al., 2004).

Natural and anthropogenic disturbances (e.g., hydrology, nutrient enrichment, land-use, salinity increase) may strongly influence zooplankton species composition in lagoons (Quintana et al., 1998; Gilabert, 2001; Badosa et al., 2007; Brucet et al., 2010). A crosscomparison of coastal lagoons between cold temperate areas and the Mediterranean climate revealed that salinity

^{*} Correspondence: emir@hacettepe.edu.tr

has a major effect on the zooplankton community (Brucet et al., 2009). Salinity, as an indirect effect of climate change in lagoons, enhances a decrease in species richness (Moss, 1994; Jeppesen et al., 1994, 2007; Boix et al., 2008). Furthermore, the trophic structure of lagoons showed differences compared to freshwater lakes, particularly in Mediterranean region, i.e. zooplankton size structure composed of small-sized individuals reflecting high fish predation (Brucet et al., 2005). Along the salinity gradient fish community composition may change to small planktivorous fish with several cohorts per year, enhancing top-down control of zooplankton (Jensen et al., 2010).

Although Turkey is a coastal country, with a shoreline spanning about 7816 km with 72 lagoons, a relatively small number of studies have been conducted on its lagoon ecosystems (e.g., Demirhindi, 1972; Emir, 1990; Gündüz, 1991a, 1991b; Demirkalp et al., 2010; Özçalkap and Temel, 2011; Ustaoğlu et al., 2012; Yılmaz, 2015; Alp et al., 2016). The most comprehensive review from 35 lagoons in Turkey on the observation of zooplankton taxa reported 125 taxa including 64 from Rotifera, 24 from Cladocera, 32 from Copepoda, and 5 from Ostracoda (Ustaoğlu et al., 2012). However, there are still limited data on the relationship between the trophic state and community structure of the lagoons in Turkey. This study aims to overcome the lack of information and to gain a better understanding of the relationship between environmental variables and zooplankton of the Dalyan and Arapçiftliği lagoons, which are highly influenced by anthropogenic stress such as irrigation, land-use, and nutrient enrichment.

2. Materials and methods

2.1. Study sites

The Dalyan (40°23'15"N, 28°28'23"E) and Arapçiftliği (40°24'35"N, 28°30'42"E) lagoons are in close proximity to Bursa, which is a densely populated city and an industrial heartland of the basin on the southern part of the Sea of Marmara (Figure 1). The Dalyan and Arapçiftliği lagoons are shallow water bodies having maximum depths of <150 cm and <75 cm, respectively. The surface areas of the Dalyan and Arapçiftliği lagoons are 170 ha and 550 ha, respectively (Ustaoğlu et al., 2012). However, the size of the lagoons varies due to natural processes and anthropogenic activities (Irtem and Sacin, 2012). Sand dunes separate the lagoons from the sea during summer, while during winter the sand barrier is destroyed. The margins of the Arapçiftliği Lagoon are covered with extensive salt marshes. The Dalyan Lagoon is surrounded by reed beds and forested area. Extensive emergent macrophytes in both of the lagoons provide refuge for migrating birds such as the American flamingo (Phoenicopterus ruber Linnaeus, 1758).

2.2. Field sampling and laboratory analyses

Zooplankton samples were collected monthly from three different stations of each lagoon between November 2013 and March 2015 (Figure 1; Table 1). Although lagoons are very heterogeneous systems, the sampled lagoons did not show high variations regarding salinity between near-sea and near-river input due to small surface areas and human interference. Thus, samples from 3 different stations were pooled. In order to investigate the species composition,

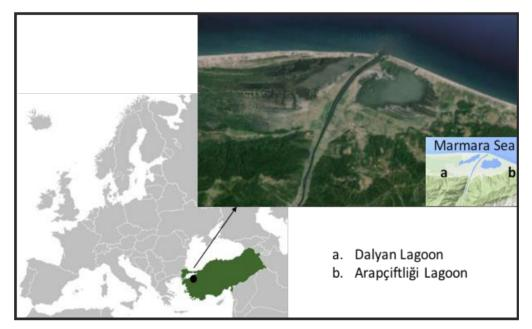


Figure 1. The location of the Dalyan and Arapçiftliği lagoons.

		Dalyan				Arapçiftliği			
		Sp	Su	Au	Win	Sp	Su	Au	Win
	WTemp. (°C)	16.9 (±8.1)	27.6 (±0.3)	14.2 (±3.7)	12.6 (±0.5)	19.7 (±9.1)	32.4 (±3.6)	14.8 (±8.6)	13.2 (±8.4)
	DO %	70.5 (±25.1)	78.2 (±1.7)	74.9 (±12.5)	70.5 (±31.1)	79.7 (±21.7)	88.6 (±37.8)	96.9 (±19.8)	87.4 (±20.9)
	DO mg L ⁻¹	8.1 (±2.7)	5.8 (±0.0)	7.4 (±1.6)	8.5 (±0.9)	7.0 (±1.8)	5.4 (±2.0)	8.6 (±1.9)	8.24 (±1.8)
	EC (mS cm ⁻¹)	1242 (±337)	1729 (±12)	1472 (±450)	1429 (±128)	2009 (±1260)	4319 (±1089)	3476 (±664)	2644 (±918)
	Salinity ‰	7.2 (±2.1)	10.1 (±0.1)	8.7 (±2.7)	8.3 (±0.8)	12.1 (±8.5)	27.7 (±7.6)	21.8 (±4.5)	16.4 (±6.3)
	Secchi depth (cm)	50 (±14.4)	40 (±0.0)	25 (±3.8)	50 (±4.2)	<10	<10	<10	<10
	pН	8.7 (±0.7)	8.2 (±0.0)	7.8 (±0.4)	8.3 (±0.5)	8.5 (±0.7)	8.1 (±0.3)	7.8 (±0.4)	8.3 (±0.5)
	Chl- a (µg L ⁻¹)	18.5 (±7.6)	30.6 (±11.2)	23.5 (±6.4)	10.7 (±6.4)	10.2 (±5.8)	10.3 (±7.4)	11.8 (±5.7)	9.4 (±5.2)
	Cl ⁻ (meq L ⁻¹)	99.5 (±2.7)	185.5 (±1.3)	163.1 (±18.7)	162.6 (±18.4)	227.0 (±150.9)	506.1 (±150.6)	382.3 (±82.4)	316.9
	DIN (meq L ⁻¹)	0.1 (±0.0)	0.2 (±0.1)	0.2 (±0.1)	0.3 (±0.3)	0.01 (±0.0)	2.5 (±0.3)	0.2 (±0.1)	1.0 (±0.9)
su	SO_4^- (meq L ⁻¹)	8.7 (±0.5)	16.5 (±0.1)	15.1 (±2.2)	14.6 (±1.6)	19.3 (±12.2)	39.9 (±10.4)	33.1 (±5.9)	25.4
Anions	HCO_{3}^{-} (meq L ⁻¹)	3.9 (±0.8)	5.6 (±0.1)	5.1 (±0.2)	4.5 (±0.5)	4.4 (±0.8)	5.1 (±0.3)	4.7 (±0.8)	5.2
	Na ⁺ (meq L ⁻¹)	81.4 (±2.3)	143.1 (±0.6)	128.8 (±16.3)	126.6 (±16.4)	180.7 (±113.2)	379.9 (±107.7)	308.4 (±57.9)	245.2 (±112.9)
	K+ (meq L-1)	1.8 (±0.0)	2.9 (±0.1)	2.8 (±0.4)	2.7 (±0.2)	3.7 (±1.9)	7.4 (±1.6)	5.9 (±1.1)	5.0 (±1.5)
Cations	Mg^+ (meq L ⁻¹)	22.7 (±1.1)	35.1 (±0.4)	38.9 (±4.3)	40.6 (±3.5)	52.9 (±33.1)	118.4 (±31.7)	102.7 (±21.2)	95.5 (±25.1)
Cat	Ca^+ (meq L ⁻¹)	8.7 (±0.8)	9.4 (±0.1)	15.8 (±6.8)	15.9 (±5.2)	15.2 (±6.5)	29.2 (±3.7)	29.4 (±8.0)	31.9 (±7.5)

Table 1. General physical and chemical parameters of studied lagoons with standard deviation (±SD) during sampling seasons. Sp:Spring; Su: summer; Au: autumn; Wi: winter.

zooplankton samples were collected using a standard plankton net (mesh diameter: 44 µm) by vertical and horizontal hauls and fixed in formaldehyde solution (4%). In addition, to determine the zooplankton abundance, 10 L of water was collected using a tube sampler and filtered through a 20-µm mesh filter, and samples were fixed in Lugol's solution (4%). Zooplankton species were identified and counted under a binocular microscope (Leica DM5000 B) and were identified according to Emir (1994), Koste (1978), Ruttner-Kolisko (1974), Segers (1995), Nogrady and Pourriot (1995), and De Smet (1996, 1997, 1998) for Rotifera and Kiefer (1978), Reddy Ranga (1994), and Dussart and Defaye (2001) for Copepoda. Moreover, lake water temperature (°C), conductivity (mS cm⁻¹), salinity (‰), dissolved oxygen (mg L⁻¹), and pH were measured in situ using the YSI Pro Plus multiprobe system. Water transparency was measured with a 20-cm diameter Secchi disk. From the mixed water collected with a tube sampler, 1.5 L of water sample was collected for chemical (major anions and cations) and biological (chlorophyll a (Chl-a)) analyses. All chemical analyses were performed in the Water Chemistry Laboratory of Hacettepe University (www.sukimyasilab.hacettepe.edu.

tr). The laboratory followed analysis procedures based on those of the American Public Health Association, American Water Work Association, and Water Pollution Control Federation. Chl-a was determined using the ethanol extraction method (Jespersen and Christoffersen, 1987) with three replicates and measured at 663 and 750 nm.

2.3. Statistical analyses

Prior to the analyses, log transformation (log10, log10+1) was used to adjust for normality as determined by the Kolmogorov–Smirnov test. To test the differences in zooplankton assemblage structure (i.e. richness, diversity, abundance) due to two factors, 'seasons' (spring, summer, autumn, winter) and 'sites' (Dalyan, Arapçiftliği), we used two-way analysis of variance (two-way ANOVA). The post hoc method for pairwise comparisons was performed since significant effects were found.

In order to investigate the variation in zooplankton species and environmental variables, ordination analysis was used. Species data were transformed using the Hellinger transformation for the ordination analysis (Legendre and Gallagher, 2001). During the ordination analysis species with low abundance (below 5%) were excluded. As the first step, detrended correspondence analysis was conducted and indicated that linear response models were suitable for the current dataset (length of the gradient of the first axis: <3 SD) (ter Braak, 1995). Therefore, as the subsequent step, redundancy analysis (RDA) was employed. Environmental variables explaining maximum variation in the species data were chosen by removing highly collinear and insignificant variables. Highly collinear variables were determined based on the variance inflation factors (VIFs), where variables having a VIF value of more than 20 were removed from the environmental dataset. Subsequently, Monte Carlo permutation tests were applied for testing the significance of each environmental variable and variables that did not explain a significant portion of species variance (P < 0.05; 999 random permutations) were also removed from the ordination analyses. Monte Carlo permutation tests were applied in order to test the significance of each environmental variable used in the ordination analyses. All analyses were done in R version 2.12.2 (R Core Development Team, 2011) using the vegan package (http://vegan.r-forge.r-project.org).

The richness of the species was calculated according to the total number of different species in each lake. Species evenness is a measure of the equality in species composition in a community (Krebs, 2002). Pielou's evenness (J) and Shannon–Wiener (H) diversity were calculated from the abundance data using the R package 'vegan' (R Core Development Team, 2011).

3. Results

3.1. Abiotic data

Environmental variables showed a markedly seasonal variation in lagoons (Table 1). In the Dalyan Lagoon, surface water temperature varied from 12.6 °C in winter to 27.6 °C in summer. Dissolved oxygen concentrations were between 70.5% and 78.2%, reflecting mesotrophic status according to the Development Bank of Turkey (TKB, 2004). Salinity in summer was high at 10.1‰, while in spring it dropped to 7.2‰. Secchi depth, which was used as an indication of water transparency, was very low (~40 cm) throughout the whole period. The mean pH varied in a range of 7.8-8.7, representing alkaline conditions. Dissolved inorganic nitrogen (DIN) was low throughout the sampling period. Chl-a concentration was highest during summer, reflecting eutrophic conditions according to the Carlson trophic index. During summer, other major anions (Cl⁻ and HCO⁻₂) were high (Table 1). The cations showed variation among seasons and Na⁺, K⁺, and Ca⁺ were particularly high during summer, while Mg⁺ was higher during winter.

In the Arapçiftliği Lagoon, water temperature varied from 13.2 °C in winter to 32.4 °C in summer. Dissolved oxygen concentrations were between 79.7% and 96.9%. Due to the low water depth of the lagoon, causing high resuspension, the recorded water transparency was about 10 cm through the sampling period. Accordingly, the Chl-*a* concentration was slightly low, representing mesotrophic status according to the Carlson trophic index. Salinity changed from 12.1‰ in spring to 27.7‰ in summer. DIN (2.5 meq L⁻¹) was high in summer. The major anions and cations were also high in the summer period, particularly Na⁺ and Cl⁻ (379.9 meq L⁻¹ and 506.1 meq L⁻¹, respectively).

3.2. Zooplankton assemblages

In total, 31 zooplankton taxa were observed in both lagoons and 12 of these species were common. Two taxa, *Keratella cruciformis* and *Notholca bipalium*, are new records for the Turkish inland water fauna (Ustaoğlu et al., 2012; Ustaoğlu, 2015). (Table 2; Figure 2).

No Cladocera species were observed during the sampling period. Although Copepoda was represented by a single species, *Acartia clausi*, in Dalyan, it contributed particularly in the early development stage, except in summer. Rotifera made up the highest contribution (64%) and the bdelloid rotifer contribution was highest during summer. In Arapçiftliği we observed harpacticoid copepods as well as *A. clausi* (Figure 2).

Two-way ANOVA results confirmed that the total abundance of copepods did not show any significant difference neither among seasons nor among lagoons throughout the study period. On the other hand, nauplii, the first development stage of copepods, showed differences among seasons (two-way ANOVA, F = 3.98; P < 0.05). Pairwise comparisons for the factor 'season' revealed a significant difference between summer and winter seasons (t = 3.404; P < 0.01). Moreover, rotifer biomass showed significant differences in both factors 'season' and 'lagoon' (two-way ANOVA, F = 4.965; P < 0.01 and F = 7.74; P < 0.01, respectively).

For Shannon diversity, a similar pattern occurred among seasons in the studied lagoons (two-way ANOVA, F = 5.32; P < 0.05) (Figure 3). According to pairwise multiple comparisons, seasonal variation was observed in species diversity between spring and summer (P < 0.05) as well as between spring and winter (P < 0.05) in both lagoons. During spring, the species diversity was significantly higher than in other seasons (Figure 3). Minimum richness was observed during summer in Arapçiftliği, while in Dalyan summer and autumn were the lowest seasons (Figure 3). Significant differences appeared in pairwise comparisons among winter and the other seasons (P < 0.05). Furthermore, richness was observed to be different between autumn and spring (P < 0.001) (Figure 3). Pielou's evenness also showed a significant difference between seasons (two-way ANOVA, F = 3.30; P < 0.05). However, no significant difference was revealed for the biomass of groups, neither among lagoons nor between seasons (P > 0.05).

EMİR AKBULUT and TAVŞANOĞLU / Turk J Zool

Table 2. Observed taxa in the lagoons.

	Dalyan	Arapçiftliği
Copepoda		
Acartia clausi Giesbrecht, 1889	+	+
Calanoid copepodite	+	+
Cyclopoid copepodite	+	+
Harpacticoid copepodite		+
Nauplii	+	+
Rotifera		
Anuraeopsis fissa Gosse, 1851	+	+
Asplanchna priodonta Gosse, 1850	+	+
Ascomorpha sp.	+	
Ascomorpha saltans Bartsch, 1870		+
Brachionus calyciflorus Pallas, 1776	+	+
Brachionus quadridentatus Hermann, 1783	+	
Brachionus urceolaris Müller, 1773	+	+
Brachionus plicatilis Müller, 1786		+
Bdelloid rotifer	+	+
<i>Cephalodella</i> gibba (Ehrenberg, 1830)		+
Colurella adriatica Ehrenberg, 1831		+
Colurella colurus (Ehrenberg, 1830)	+	+
Colurella obtusa (Gosse, 1886)	+	+
Filinia longiseta (Ehrenberg, 1834)		+
Lecane luna (Müller, 1776)	+	
Lecane lunaris (Ehrenberg, 1832)		+
Lepadella sp.	+	
Lophocharis sp.	+	
*Keratella cruciformis (Thomson, 1892)		+
Keratella quadrata (Müller, 1786)	+	
Keratella cochlearis (Gosse, 1851)		+
Notholca acuminata (Ehrenberg, 1832)	+	
*Notholca bipalium (Müller, 1786)		+
Notholca squamula (Müller, 1786)		+
Polyarthra dolichoptera Idelson, 1925	+	+
Platyias quadricornis (Ehrenberg, 1832)	+	
Synchaeta pectinata Ehrenberg, 1832	+	+
Synchaeta oblonga Ehrenberg, 1832		+
Testudinella eliptica (Ehrenberg, 1834)		+
Trichocerca cylindrica (Imhof, 1891)	+	+

*New record for the Turkish fauna.

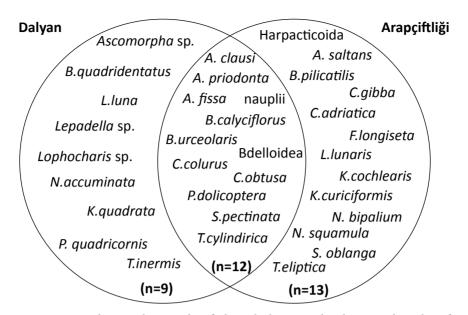


Figure 2. Venn diagram showing identified zooplankton taxa distribution and number of taxa (in parentheses) in the lagoons.

The forward selection (Monte Carlo permutation tests) conducted for the RDA showed that in the Dalyan Lagoon temperature, sulfate (SO₄), and DIN were the significant variables explaining the variation of species (P < 0.05), while in the Arapçiftliği Lagoon temperature, calcium (Ca⁺), and conductivity were the significant ones (P < 0.05) (Figure 4). These environmental variables explained a similar percentage of variance for the Dalyan (54%) and Arapçiftliği (51%) lagoons. For both RDAs temperature was the most significant variable (Figure 4). In the Dalyan Lagoon, Brachionus urceolaris was positively associated with temperature; in contrast, A. clausi, the early development stages of copepods, and S. pectinata were negatively associated with temperature (Figure 4). Furthermore, copepods including the developmental stages were positively associated with DIN (Figure 4). In the Arapçiftliği Lagoon, where conductivity was also highly significant, salinity-tolerant species such as Brachionus urceolaris and Brachionus calyciflorus were found to be associated with conductivity (Figure 4).

4. Discussion

One year of monitoring data from two lagoons, namely Dalyan and Arapçiftliği, showed strong seasonality in zooplankton composition and taxonomic diversity, indicating water temperature to be the most prominent environmental factor shaping the zooplankton communities in the lagoons.

In general, few species are permanently resident in coastal lagoons, hence dominating the biotic community (Colombo, 1977). Our findings for both of the lagoons point to the dominance of the calanoid copepod species A. clausi, which has a cosmopolite distribution throughout the Mediterranean basin (Siokou-Frangou et al., 2004), compatible with the characteristics of Mediterranean coastal lagoons, having a high abundance of calanoid copepods. Accordingly, in the current study, for all monitored seasons, the zooplankton community had low species evenness with only one or a few species having high relative abundance. In addition, different life stages of copepods showed variations among seasons and nauplii was prevalent in the system throughout the whole year, indicating that the variation of the temperature and salinity may affect the development of copepods as confirmed by previous studies (Milione and Zeng, 2008; Pan et al., 2016). Brucet et al. (2009) suggested that indirect effects of climate warming, such as changes in salinity and hydrology, will have larger impacts on these ecosystems than the temperature increase.

In the present study, being indicators for the lagoons, cosmopolite and salinity-tolerant species of the genus *Brachionus* and the genus *Keratella* (e.g., *B. plicatilis* and *K. quadrata*) were high in prevalence. Rotifers appeared to be dominant in some lagoons (e.g., Saygi et al., 2011; Ustaoğlu et al., 2012). However, no efficient filter-feeding cladoceran species were observed in the lagoons, possibly causing a weakening in the grazing pressure on phytoplankton and creating more eutrophic conditions. Several works in the literature confirmed that cladocerans are restricted to salinities below 3.5‰ (Frey, 1993; Viayeh and Špoljar et al., 2012). Furthermore, increase in salinity causes a decrease in their taxonomic diversity (Jensen et al., 2010), which

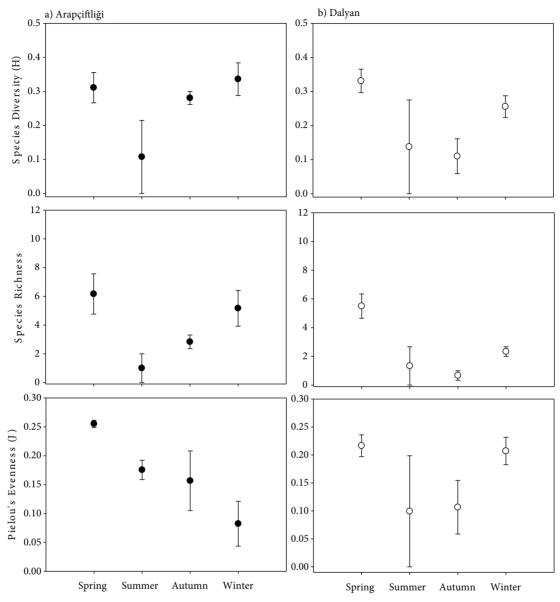


Figure 3. Zooplankton community parameters (Shannon–Wiener diversity, richness, Pielou's evenness) with standard error (±SE) during seasons in each lagoon. White represents Dalyan and black represents Arapçiftliği.

concurs with the present study, where high salinity during summer lowered the species richness in the lagoons. A cross-comparison of coastal brackish lagoons between temperate and Mediterranean regions revealed that salinity was the main factor for low zooplankton richness (Brucet et al., 2009). Moreover, fish communities may also change towards the dominance of small planktivorous fish with increasing salinity levels (Jensen et al., 2010). Hence, intensive top-down control of zooplankton would shape their community composition. The current study did not consider the top-down effect on the zooplankton community; however, crucian carp (*Carassius carassius*) abundances were high during the sampling periods in the Dalyan Lagoon (N Tavşanoğlu, personal observation). In addition, the dominance of copepods, which have high evasive skills, may reflect the strength of the top-down control in the lagoon. However, no fish were observed in the Arapçiftliği Lagoon during the study periods.

Lagoons, in between terrestrial and marine systems, are directly and indirectly influenced by anthropogenic stressors such as chemical pollution, species introduction, physical deterioration (e.g., land reclamation, dikes, artificial bars, channel dredging), and maritime traffic (Chaalali et al., 2013). Moreover, eutrophication, land-

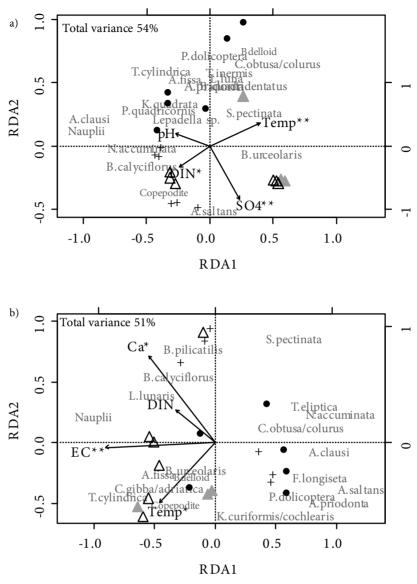


Figure 4. RDA plot of zooplankton taxa and development stage of copepods for the lagoons: a) Dalyan, b) Arapçiftliği. Significance levels are indicated: *0.05 > P > 0.01; **0.01 > P > 0.001; ***P < 0.001. Open triangle: autumn, +: winter, filled circle: spring, filled triangle: summer.

use, and wastewater discharge are among the most important pressures that influence these vital habitats, sheltering many organisms (Kennish and Paerl, 2010). The Karacabey region, where the Kocaçay Delta is located, is an important agricultural area with the cultivation of olive, onion, tomato, etc. Thus, these agricultural activities can trigger natural eutrophication and dystrophic conditions. During the study period a higher dominance of rotifers in lagoons such as *Keratella cochlearis* and *Keratella quadrata*, reflecting eutrophic conditions, was also observed in previous studies (e.g., Sayg1 et al., 2011; Ustaoğlu et al., 2012). Temperature increase influences the dissolved oxygen concentration, thereby negatively affecting the organisms (Turner et al., 2003; Anthony et al., 2009). Thus, the high occurrence of rotifers during summer, when the dissolved oxygen concentration is low, pointed to the resilience of these taxa to anoxic conditions. For instance, *B. calyciflorus*, which occurred in both lagoons, was reported to tolerate low dissolved oxygen and pH levels of 7–9 (Güher et al., 2011). In addition, the high sulfate concentration during summer in Arapçiftliği may promote the release of nutrients from the sediment, enhancing internal eutrophication. Furthermore, in the Arapçiftliği Lagoon,

the increase in ammonium concentrations during the dry season was a trigger of the remineralization process.

The Sea of the Marmara provides a connection between the Mediterranean and the Black Sea; thus, invasive species can be transported via ballast waters. Although we do not have enough data on the species diversity in the lagoons, environmental conditions related to global warming may influence the establishment of new species with these circumstances and affect the biodiversity from the bottom to the top predators (Anthony et al., 2009). According to an IPCC (2007) report, the Mediterranean region is a hotspot experiencing climate warming. In this context, to improve the environmental state of the coastal lagoons of Turkey, monitoring programs and restoration applications should be accelerated urgently. Furthermore,

References

- Agasild H, Nõges T (2005). Cladoceran and rotifer grazing on bacteria and phytoplankton in two shallow eutrophic lakes: in situ measurement with fluorescent microspheres. J Plankton Res 27: 1155-1174.
- Alp MT, Fakioğlu YE, Özbay Ö, Koçer MAT (2016). A study on water quality and trophic state of Akgöl Lagoon (Mersin, Turkey). Aquat Ecosyst Health Manag 19: 58-63.
- Anthony A, Atwood J, August P, Byron C, Cobb S, Foster C, Fry C, Gold A, Hagos K, Heffner L et al. (2009). Coastal lagoons and climate change: ecological and social ramifications in U.S. Atlantic and Gulf Coast ecosystems. Ecol Soc 14: 8.
- Badosa A, Boix D, Brucet S, Lopez-Flores R, Gascon S, Quintana XD (2007). Zooplankton taxonomic and size diversity in Mediterranean coastal lagoons (NE Iberian Peninsula): influence of hydrology, nutrient composition, food resource availability and predation. Estuar Coastal Shelf Sci 71: 335-346.
- Bilkovic DM, Roggero MM (2008). Effects of coastal development on nearshore estuarine nekton communities. Mar Ecol Prog Ser 358: 27-39.
- Boix D, Gascon S, Sala J, Baldosa A, Brucet S, Lopez-Flores R, Martinoy M, Gifre J, Quintana XD (2008). Patterns of composition and species richness of crustaceans and aquatic insects along environmental gradients in Mediterranean water bodies. Hydrobiologia 597: 53-69.
- Brucet S, Boix D, Gascon S, Sala J, Quintana XD, Badosa A, Sondergaard M, Lauridsen TL, Jeppesen E (2009). Species richness of crustacean zooplankton and trophic structure of brackish lagoons in contrasting climate zones: north temperate Denmark and Mediterranean Calalonia (Spain). Ecography 32: 692-702.
- Brucet S, Boix D, Lopez-Flores R, Badosa A, Moreno-Amich R, Quintana XD (2005). Zooplankton structure and dynamics in permanent and temporary Mediterranean salt marshes: taxonbased and size-based approaches. Archiv Hydrobiol 162: 535-555.

the microbial loop should also be taken into account for the lagoons, since bacteria can be an alternative carbon source for zooplankton, particularly for rotifers (Agasild and Nõges, 2005). Moreover, high fertilizer usage in the basins, as in the Karacabey region, should be considered by policymakers by formulating strict regulations on nutrient limitations and chemical contaminant input from the basins to the lagoons.

Acknowledgments

We thank İbrahim Arslan and Vahid Bayramalemdarı for helping with the field experiments. We would like to thank the anonymous reviewers for valuable comments that improved this paper. This research was funded by Hacettepe University (BAP-013 D11 818 002-427).

- Brucet S, Boix D, Quintana XD, Jensen E, Nathansen LW, Trochine C, Meerhoff M, Gascon S, Jeppesen E (2010). Factors influencing zooplankton size structure at contrasting temperatures in coastal shallow lakes: Implications for effects of climate change. Limnol Oceanogr 55: 1697-1711.
- Cataudella S, Crosetti D, Massa F (2015). Mediterranean Coastal Lagoons: Sustainable Management and Interactions among Aquaculture, Capture Fisheries and the Environment. Studies and Reviews. General Fisheries Commission for the Mediterranean No 95. Rome, Italy: FAO.
- Chaalali A, Beaugrand G, Rayboud V, Goberville E, David V, Boet P, Sautour B (2013). Climatic facilitation of the colonization of an estuary by *Acartia tonsa*. PLoS One 2013: e74531.
- Colombo G (1977). Lagoons. In: Barnes RSK, editor. The Coastline. London, UK: John Wiley & Sons, pp. 63-81.
- Demirhindi Ü (1972). Türkiye'nin bazı lagün ve acısu gölleri üzerinde ilk planktonik araştırmalar. İstanbul Üniversitesi Fen Fakültesi Mecmuasi Seri B 37: 205-232 (in Turkish).
- Demirkalp Y, Saygi Y, Caglar SS, Gunduz E, Kilinc S (2010). Limnological assessment on the brakish shallow Liman Lake from Kızılırmak Delta (Turkey). J Anim Vet Adv 9: 2132-2139.
- De Smet WH (1996). Rotifera, Vol. 4: Proalidae (Monogonanta). In: Dumont HJF, editor. Guides to the Identification of the Microinvertebrates of the Continental Waters of the World 9. Amsterdam, the Netherlands: SPB Academic Publishing, pp. 849-913.
- De Smet WH (1998). Cephalodella segersi n.sp. (Notommatidae, Monogononta), a new rotifer from Belgium, with notes on C. catellina (O.F. Müller, 1786), C. fluviatilis (Zavadovsky, 1926) and C. maior Zavadovsky, 1926 stat. nov. Hydrobiologia 367: 1-13.
- De Smet WH, Pourriot R (1997). Rotifera, Vol. 5: The Dicranophoridae (Monogonanta). In: Dumont HJF, editor. Guides to the Identification of the Microinvertebrates of the Continental Waters of the World 12. The Hague, the Netherlands: SPB Academic Publishing, pp. 1-344.

- Dussart BH, Defaye D (2001). Introduction to the Copepoda. In: Dumont HJ, editor. Guides to the Identification of the Microinvertebrates of the Continental Waters of the World. Leiden, the Netherlands: Backhuys Publishers, pp. 1-336.
- Edwards M, Richardson AJ (2004). Impact of climate change on marine pelagic phenology and trophic mismatch. Nature 430:881-884.
- Emir N (1990). Samsun Bafra Gölü Rotatoria faunasının taksonomik yönden incelenmesi. Doğa-Tr J Zool 14: 89-106 (in Turkish).
- Emir N (1994). Zooplankton community structure of Çavuşcu and Eber Lakes in Central Anatolia. Acta Hydrochim Hydrobiol 22: 280-288.
- EPA (2007). National Coastal Condition Report II. Publication 620/ R-03/002. Washington, DC, USA: US EPA Office of Wetlands, Oceans, and Watersheds.
- Frey DG (1993). The penetration of cladocerans into saline waters. Hydrobiologia 267: 233-248.
- Gilabert J (2001). Seasonal plankton dynamics in a Mediterranean hypersaline coastal lagoon: the Mar Menor. J Plank Res 23: 207-217.
- Giorgi F, Lionello P (2008). Climate change projections for the Mediterranean region. Glob Planet Change 63: 90-104.
- Güher H, Erdoğan S, Kırgız T, Çamur-Elipek B (2011). The dynamics of zooplankton in national park of Lake Gala (Edirne-Turkey). Acta Zool Bulg 63: 157-168.
- Gündüz E (1991a). Taxonomical study on species of Calanoida and Cyclopoida (Copepoda) in Bafra Balık Lake (Balıkgolu-Uzungol). Doğa-Tr J Zool 15: 296-305 (in Turkish).
- Gündüz E (1991b). Taxonomical study on Cladocera species in Bafra Balık Lake (Balıkgolu-Uzungol). Doğa-Tr J Zool 15: 115-134 (in Turkish).
- Hollister JW, August PV, Paul JF, Walker HA (2008). Predicting estuarine sediment metal concentrations and inferred ecological conditions: an information theoretic approach. J Environ Qual 37: 234-244.
- Hoxmeier RJH, Wahl DH (2004). Growth and survival of larval walleyes in response to prey availability. T Am Fish Soc 133: 45-54.
- IPCC (2007). Climate Change 2007: Synthesis Report. Contribution of Working Groups I, II and III to the Fourth Assessment Report of the Intergovernmental Panel on Climate Change. Geneva, Switzerland: IPCC.
- IPCC (2014). Summary for Policymakers. Climate Change 2014: Impacts, Adaptation, and Vulnerability. Part A: Global and Sectoral Aspects. Contribution of Working Group II to the Fifth Assessment Report of the Intergovernmental Panel on Climate Change. Cambridge University Press: Cambridge, UK.
- Irtem E, Sacin Y (2012). Investigation of lagoon lakes in Kocacay delta by using remote sensing method. J Environ Biol 33: 487-492.
- Jensen E, Brucet S, Meerhoff M, Nathansen L, Jeppesen E (2010). Community structure and diel migration of zooplankton in shallow brackish lakes: role of salinity and predators. Hydrobiologia 646: 215-229.

- Jeppesen E, Sondergaard M, Kanstrup E, Petersen B, Eriksen RB, Hammershoj M, Mortensen E, Jensen JP, Have A (1994). Does the impact of nutrients on the biological structure and function of brackish and freshwater lakes differ? Hydrobiologia 275/276: 15-30.
- Jeppesen E, Søndergaard M, Pedersen AR, Jürgens K, Strzelczak A, Lauridsen TL, Johansson LS (2007). Salinity induced regime shift in shallow brackish lagoon. Ecosystems 1: 47-57.
- Jespersen AM, Christoffersen K (1987). Measurements of chlorophyll a from phytoplankton using ethanol as extraction solvent. Arch Hydrobiol 109: 445-454.
- Kennish MJ, Paerl HW (2010). Coastal Lagoons: Critical Habitats of Environmental Change. Boca Raton, FL, USA: CRC Press Taylor & Francis Group.
- Khan NY (2007). Multiple stressors and ecosystem-based management in the Gulf. Aquat Ecosyst Health Manag 10: 259-267.
- Kiefer F (1978). Das Zooplankton der Binnengewässer,
 2. Teil. Stuttgart, Germany: E. Schweizerbartsche Verlagsbuchhandlung (in German).
- Koste W (1978). Rotatoria. Die Radertiere Mitteleuropas. Berlin, Germany: Gebruder Borntraeger (in German).
- Krebs CJ (2002). Ecology: The Experimental Analysis of Distribution and Abundance. 5th ed. Menlo Park, CA, USA: Benjamin Cummings.
- Legendre P, Gallagher, ED (2001). Ecologically meaningful transformation for ordination of species data. Oecologia 129: 271-280.
- Milione M, Zeng C (2008). The effects of temperature and salinity on population growth and egg hatching success of the tropical calanoid copepod, *Acartia sinjiensis*. Aquaculture 275: 116-123.
- Milly PCD, Dunne KA, Vecchia AV (2005). Global pattern of trends in streamflow and water availability in a changing climate. Nature 438: 347-350.
- Moss B (1994). Brackish and freshwater shallow lakes different systems or variations on the same theme? Hydrobiologia 275/276: 1-14.
- Nogrady T, Pourriot R (1995). The Notommatidae. In: Dumant H, editor. Rotifera Vol. 3, Guides to the Identification of the Macroinvertebrates of the Continental Waters of the World. Amsterdam, the Netherlands: SPB Academic Publishing, p. 248.
- Özçalkap S, Temel M (2011). Seasonal changes in zooplankton community structure in Lake Küçükçekmece, İstanbul, Turkey. Turk J Zool 35: 689-700.
- Pan YJ, Souissi A, Souissi S, Hwang JS (2016). Effects of salinity on the reproductive performance of *Apocyclops royi* (Copepoda, Cyclopoida). J Exp Mar Biol Ecol 475: 108-113.
- Pekel JF, Cottam A, Gorelick N, Belward AS (2016). High-resolution mapping of global surface water and its long-term changes. Nature 540: 418-422.

EMİR AKBULUT and TAVŞANOĞLU / Turk J Zool

- Piasecki W, Goodwin AE, Eiras JC, Nowak BF (2004). Importance of Copepoda in freshwater aquaculture. Zool Stud 43: 193-244.
- Quintana XD, Moreno-Amich R, Comin FA (1998). Nutrient and plankton dynamics in a Mediterranean salt marsh dominated by incidents of flooding. Part 2: Response of the zooplankton community to disturbances. J Plankton Res 20: 2109-2127.
- R Development Core Team (2011). R: A Language and Environment for Statistical Computing. Vienna, Austria: R Foundation for Statistical Computing.
- Reddy Ranga Y (1994). Copepoda: Calanoida: Diaptomidae. In: Dumont HJF, editor. Guides to the Identification of the Microinvertebrates of the Continental Waters of the World. Amsterdam, the Netherlands: SPB Academic Publishing, p. 221.
- Ruttner-Kolisko A (1974). Plankton Rotifers. Biology and Taxonomy. Binnengewässer, Suppl. XXVI/1. Stuttgart, Germany: E. Schweizerbart'sche Verlagsbuchhandlung (in German).
- Saygı Y, Gündüz E, Demirkalp FY, Çağlar SS (2011). Seasonal patterns of the zooplankton community in the shallow, brackish Liman Lake in Kızılırmak Delta, Turkey. Turk J Zool 35: 783-792.
- Schallenberg M, Hall CJ, Burns W (2003). Consequences of climateinduced salinity increases on zoo- plankton abundance and diversity in coastal lakes. Mar Ecol Prog Ser 251: 181-189.
- Segers H (1995). The Lecanidae. In: Dumant HS, editor. Rotifera Vol.
 2. Guides to the Identification of the Macroinvertebrates of the Continental Waters of the World. Amsterdam, the Netherlands: SPB Academic Publishing, p. 226.
- Siokou-Frangou I, Shiganova T, Christou ED, Kamburska L, Gubanova A, Konsulov A, Musaeva E, Skryabin V, Khoroshilov V (2004). Mesozooplankton communities in the Aegean and Black Seas: a comparative study. Mar Biol 144: 1111-1126.

- ter Braak CJF (1995). Ordination. In: Jongman RHG, ter Braak CJF, van Tongeren OFR, editors. Data Analysis in Community and Landscape Ecology. Cambridge, UK: Cambridge University Press, pp. 91-173.
- TKB (2004). Water Pollution Control Regulation for Intra-Continental Surface Water Classifications, Number 25687. Ankara, Turkey: TKB (in Turkish).
- Turner RE (2003). Coastal ecosystems of the Gulf of Mexico and climate change. In: Ning ZH, Turner RE, Doyle T, Abdollahi KK, editors. Integrated Assessment of the Climate Change Impacts on the Gulf Coast Region. Washington, DC, USA: Gulf Coast Climate Change Assessment Council and Louisiana State University Graphic Services.
- Ustaoğlu MR (2015) An updated zooplankton biodiversity of Turkish inland waters. LimnoFish 3: 151-159.
- Ustaoğlu MR, Altındağ A, Kaya M, Akbulut N, Bozkurt N, Özdemir Mis D, Atasagun S, Erdoğan S, Bekleyen A, Saler S et al. (2012). A checklist of Turkish rotifers. Turk J Zool 36: 607-622.
- Ustaoğlu MR, Özdemir Mis D, Aygen C (2012). Observations on zooplankton in some lagoons in Turkey. Journal of the Black Sea/Mediterranean Environment 18: 208-222.
- Viayeh RM, Špoljar M (2012). Structure of rotifer assemblages in shallow waterbodies of semi-arid northwest Iran differing in salinity and vegetation cover. Hydrobiologia 686: 73-89.
- Yılmaz N (2015). Diversity of phytoplankton in Kucukcekmece Lagoon channel, Turkey. Maejo Int J Sci Technol 9: 32-42.